Lesson 19A

ir - ur

Week 19 - Monday & Tuesday

- 1. SET UP Tape "Lesson" sheets together and place in location easily seen by all students.
- 2. VOWEL SOUND PRACTICE Review the "colored" vowel sound in each word.
- 3. STOP AT THE VOWEL SOUND Teach sound made only up to the colored letter(s).
- 4. READ WORDS TO CLASS Read all words slowly emphasizing each sound.
- 5. **TEACHER / STUDENT PRACTICE** Teacher says the sound made up to the colored letter(s) Students then say entire word aloud.
- 6. COPY CAT EXERCISE Students repeat every word sound etc. said by the teacher.
- 7. **BOO BOO CATCHER GAME** Teacher says words in order making several errors Students raise hand when they hear a mistake.
- 8. TIMED READING Time several students on how fast they can say the list Write on board.
- 9. REVIEW WORD OF THE DAY Discuss this difficult word and strategies for remembering.
- 10. VOCABULARY WORKSHEET Pass out the worksheet for this lesson for additional practice.





Word of the Day they're

Lesson 19B

er

Week 19 – Wednesday & Thursday

- 1. SET UP Tape "Lesson" sheets together and place in location easily seen by all students.
- 2. VOWEL SOUND PRACTICE Review the "colored" vowel sound in each word.
- 3. STOP AT THE VOWEL SOUND Teach sound made only up to the colored letter(s).
- 4. READ WORDS TO CLASS Read all words slowly emphasizing each sound.
- 5. **TEACHER / STUDENT PRACTICE** Teacher says the sound made up to the colored letter(s) Students then say entire word aloud.
- 6. COPY CAT EXERCISE Students repeat every word sound etc. said by the teacher.
- 7. **BOO BOO CATCHER GAME** Teacher says words in order making several errors Students raise hand when they hear a mistake.
- 8. TIMED READING Time several students on how fast they can say the list Write on board.
- 9. REVIEW WORD OF THE DAY Discuss this difficult word and strategies for remembering.
- 10. VOCABULARY WORKSHEET Pass out the worksheet for this lesson for additional practice.



mother

together

Word of the Day

where

Lesson 20A

OU

Week 20 - Monday & Tuesday

- 1. SET UP Tape "Lesson" sheets together and place in location easily seen by all students.
- 2. VOWEL SOUND PRACTICE Review the "colored" vowel sound in each word.
- 3. STOP AT THE VOWEL SOUND Teach sound made only up to the colored letter(s).
- 4. READ WORDS TO CLASS Read all words slowly emphasizing each sound.
- 5. **TEACHER / STUDENT PRACTICE** Teacher says the sound made up to the colored letter(s) Students then say entire word aloud.
- 6. COPY CAT EXERCISE Students repeat every word sound etc. said by the teacher.
- 7. **BOO BOO CATCHER GAME** Teacher says words in order making several errors Students raise hand when they hear a mistake.
- 8. TIMED READING Time several students on how fast they can say the list Write on board.
- 9. REVIEW WORD OF THE DAY Discuss this difficult word and strategies for remembering.
- 10. VOCABULARY WORKSHEET Pass out the worksheet for this lesson for additional practice.



house


Word of the Day four

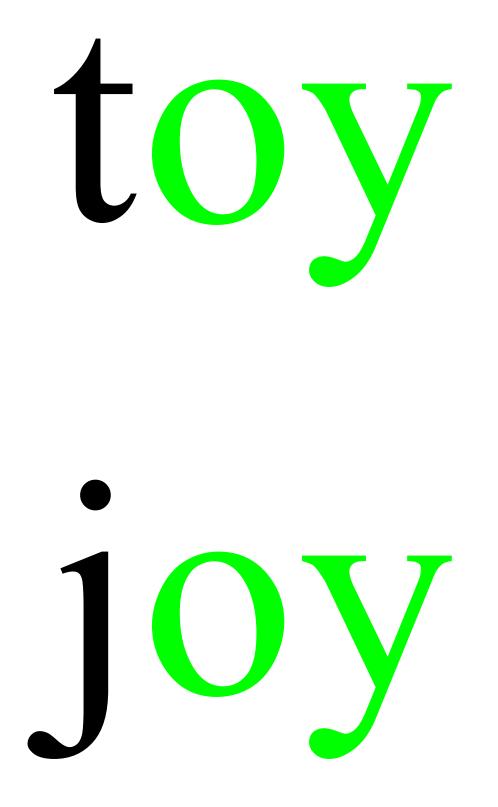
Lesson 20B

oy - oi

Week 20 – Wednesday & Thursday

- 1. SET UP Tape "Lesson" sheets together and place in location easily seen by all students.
- 2. VOWEL SOUND PRACTICE Review the "colored" vowel sound in each word.
- 3. STOP AT THE VOWEL SOUND Teach sound made only up to the colored letter(s).
- 4. READ WORDS TO CLASS Read all words slowly emphasizing each sound.
- 5. **TEACHER / STUDENT PRACTICE** Teacher says the sound made up to the colored letter(s) Students then say entire word aloud.
- 6. COPY CAT EXERCISE Students repeat every word sound etc. said by the teacher.
- 7. **BOO BOO CATCHER GAME** Teacher says words in order making several errors Students raise hand when they hear a mistake.
- 8. TIMED READING Time several students on how fast they can say the list Write on board.
- 9. REVIEW WORD OF THE DAY Discuss this difficult word and strategies for remembering.
- 10. VOCABULARY WORKSHEET Pass out the worksheet for this lesson for additional practice.





C()11Word of the Day COES

Lesson 21A

contractions

Week 21 – Monday & Tuesday

- 1. SET UP Tape "Lesson" sheets together and place in location easily seen by all students.
- 2. VOWEL SOUND PRACTICE Review the "colored" vowel sound in each word.
- 3. STOP AT THE VOWEL SOUND Teach sound made only up to the colored letter(s).
- 4. READ WORDS TO CLASS Read all words slowly emphasizing each sound.
- 5. **TEACHER / STUDENT PRACTICE** Teacher says the sound made up to the colored letter(s) Students then say entire word aloud.
- 6. COPY CAT EXERCISE Students repeat every word sound etc. said by the teacher.
- 7. **BOO BOO CATCHER GAME** Teacher says words in order making several errors Students raise hand when they hear a mistake.
- 8. TIMED READING Time several students on how fast they can say the list Write on board.
- 9. REVIEW WORD OF THE DAY Discuss this difficult word and strategies for remembering.
- 10. VOCABULARY WORKSHEET Pass out the worksheet for this lesson for additional practice.



d1d11, t

don⁹**t**

We²he

Word of the Day

doesn't

Lesson 21B

short a

Week 21 – Wednesday & Thursday

- 1. SET UP Tape "Lesson" sheets together and place in location easily seen by all students.
- 2. VOWEL SOUND PRACTICE Review the "colored" vowel sound in each word.
- 3. STOP AT THE VOWEL SOUND Teach sound made only up to the colored letter(s).
- 4. READ WORDS TO CLASS Read all words slowly emphasizing each sound.
- 5. **TEACHER / STUDENT PRACTICE** Teacher says the sound made up to the colored letter(s) Students then say entire word aloud.
- 6. COPY CAT EXERCISE Students repeat every word sound etc. said by the teacher.
- 7. **BOO BOO CATCHER GAME** Teacher says words in order making several errors Students raise hand when they hear a mistake.
- 8. TIMED READING Time several students on how fast they can say the list Write on board.
- 9. REVIEW WORD OF THE DAY Discuss this difficult word and strategies for remembering.
- 10. VOCABULARY WORKSHEET Pass out the worksheet for this lesson for additional practice.



bat



can⁹t

Word of the Day

wasn't

Lesson 22A

Final-e Rule

Week 22 - Monday & Tuesday

- 1. SET UP Tape "Lesson" sheets together and place in location easily seen by all students.
- 2. VOWEL SOUND PRACTICE Review the "colored" vowel sound in each word.
- 3. STOP AT THE VOWEL SOUND Teach sound made only up to the colored letter(s).
- 4. READ WORDS TO CLASS Read all words slowly emphasizing each sound.
- 5. **TEACHER / STUDENT PRACTICE** Teacher says the sound made up to the colored letter(s) Students then say entire word aloud.
- 6. COPY CAT EXERCISE Students repeat every word sound etc. said by the teacher.
- 7. **BOO BOO CATCHER GAME** Teacher says words in order making several errors Students raise hand when they hear a mistake.
- 8. TIMED READING Time several students on how fast they can say the list Write on board.
- 9. REVIEW WORD OF THE DAY Discuss this difficult word and strategies for remembering.
- 10. VOCABULARY WORKSHEET Pass out the worksheet for this lesson for additional practice.



Word of the Day

done

Lesson 22B

Final-e Rule

Week 22 – Wednesday & Thursday

- 1. SET UP Tape "Lesson" sheets together and place in location easily seen by all students.
- 2. VOWEL SOUND PRACTICE Review the "colored" vowel sound in each word.
- 3. STOP AT THE VOWEL SOUND Teach sound made only up to the colored letter(s).
- 4. READ WORDS TO CLASS Read all words slowly emphasizing each sound.
- 5. **TEACHER / STUDENT PRACTICE** Teacher says the sound made up to the colored letter(s) Students then say entire word aloud.
- 6. COPY CAT EXERCISE Students repeat every word sound etc. said by the teacher.
- 7. **BOO BOO CATCHER GAME** Teacher says words in order making several errors Students raise hand when they hear a mistake.
- 8. TIMED READING Time several students on how fast they can say the list Write on board.
- 9. REVIEW WORD OF THE DAY Discuss this difficult word and strategies for remembering.
- 10. VOCABULARY WORKSHEET Pass out the worksheet for this lesson for additional practice.



made

white

Word of the Day

gone

Lesson 23A

ee – long e

Week 23 – Monday & Tuesday

- 1. SET UP Tape "Lesson" sheets together and place in location easily seen by all students.
- 2. VOWEL SOUND PRACTICE Review the "colored" vowel sound in each word.
- 3. STOP AT THE VOWEL SOUND Teach sound made only up to the colored letter(s).
- 4. READ WORDS TO CLASS Read all words slowly emphasizing each sound.
- 5. **TEACHER / STUDENT PRACTICE** Teacher says the sound made up to the colored letter(s) Students then say entire word aloud.
- 6. COPY CAT EXERCISE Students repeat every word sound etc. said by the teacher.
- 7. **BOO BOO CATCHER GAME** Teacher says words in order making several errors Students raise hand when they hear a mistake.
- 8. TIMED READING Time several students on how fast they can say the list Write on board.
- 9. REVIEW WORD OF THE DAY Discuss this difficult word and strategies for remembering.
- 10. VOCABULARY WORKSHEET Pass out the worksheet for this lesson for additional practice.



Word of the Day

their

Lesson 23B

ea – long e

Week 23 – Wednesday & Thursday

- 1. SET UP Tape "Lesson" sheets together and place in location easily seen by all students.
- 2. VOWEL SOUND PRACTICE Review the "colored" vowel sound in each word.
- 3. STOP AT THE VOWEL SOUND Teach sound made only up to the colored letter(s).
- 4. READ WORDS TO CLASS Read all words slowly emphasizing each sound.
- 5. **TEACHER / STUDENT PRACTICE** Teacher says the sound made up to the colored letter(s) Students then say entire word aloud.
- 6. COPY CAT EXERCISE Students repeat every word sound etc. said by the teacher.
- 7. **BOO BOO CATCHER GAME** Teacher says words in order making several errors Students raise hand when they hear a mistake.
- 8. TIMED READING Time several students on how fast they can say the list Write on board.
- 9. REVIEW WORD OF THE DAY Discuss this difficult word and strategies for remembering.
- 10. VOCABULARY WORKSHEET Pass out the worksheet for this lesson for additional practice.



Word of the Day

because

Lesson 24A

short a

Week 24 - Monday & Tuesday

- 1. SET UP Tape "Lesson" sheets together and place in location easily seen by all students.
- 2. VOWEL SOUND PRACTICE Review the "colored" vowel sound in each word.
- 3. STOP AT THE VOWEL SOUND Teach sound made only up to the colored letter(s).
- 4. READ WORDS TO CLASS Read all words slowly emphasizing each sound.
- 5. **TEACHER / STUDENT PRACTICE** Teacher says the sound made up to the colored letter(s) Students then say entire word aloud.
- 6. COPY CAT EXERCISE Students repeat every word sound etc. said by the teacher.
- 7. **BOO BOO CATCHER GAME** Teacher says words in order making several errors Students raise hand when they hear a mistake.
- 8. TIMED READING Time several students on how fast they can say the list Write on board.
- 9. REVIEW WORD OF THE DAY Discuss this difficult word and strategies for remembering.
- 10. VOCABULARY WORKSHEET Pass out the worksheet for this lesson for additional practice.





1ast

Word of the Day father

Lesson 24B

short a

Week 24 – Wednesday & Thursday

- 1. SET UP Tape "Lesson" sheets together and place in location easily seen by all students.
- 2. VOWEL SOUND PRACTICE Review the "colored" vowel sound in each word.
- 3. STOP AT THE VOWEL SOUND Teach sound made only up to the colored letter(s).
- 4. READ WORDS TO CLASS Read all words slowly emphasizing each sound.
- 5. **TEACHER / STUDENT PRACTICE** Teacher says the sound made up to the colored letter(s) Students then say entire word aloud.
- 6. COPY CAT EXERCISE Students repeat every word sound etc. said by the teacher.
- 7. **BOO BOO CATCHER GAME** Teacher says words in order making several errors Students raise hand when they hear a mistake.
- 8. TIMED READING Time several students on how fast they can say the list Write on board.
- 9. REVIEW WORD OF THE DAY Discuss this difficult word and strategies for remembering.
- 10. VOCABULARY WORKSHEET Pass out the worksheet for this lesson for additional practice.



Sat

Word of the Day



Lesson 25A

short e

Week 25- Monday & Tuesday

- 1. SET UP Tape "Lesson" sheets together and place in location easily seen by all students.
- 2. VOWEL SOUND PRACTICE Review the "colored" vowel sound in each word.
- 3. STOP AT THE VOWEL SOUND Teach sound made only up to the colored letter(s).
- 4. READ WORDS TO CLASS Read all words slowly emphasizing each sound.
- 5. **TEACHER / STUDENT PRACTICE** Teacher says the sound made up to the colored letter(s) Students then say entire word aloud.
- 6. COPY CAT EXERCISE Students repeat every word sound etc. said by the teacher.
- 7. **BOO BOO CATCHER GAME** Teacher says words in order making several errors Students raise hand when they hear a mistake.
- 8. TIMED READING Time several students on how fast they can say the list Write on board.
- 9. REVIEW WORD OF THE DAY Discuss this difficult word and strategies for remembering.
- 10. VOCABULARY WORKSHEET Pass out the worksheet for this lesson for additional practice.







Word of the Day

seven

Lesson 25B

short e

Week 25 – Wednesday & Thursday

- 1. SET UP Tape "Lesson" sheets together and place in location easily seen by all students.
- 2. VOWEL SOUND PRACTICE Review the "colored" vowel sound in each word.
- 3. STOP AT THE VOWEL SOUND Teach sound made only up to the colored letter(s).
- 4. READ WORDS TO CLASS Read all words slowly emphasizing each sound.
- 5. **TEACHER / STUDENT PRACTICE** Teacher says the sound made up to the colored letter(s) Students then say entire word aloud.
- 6. COPY CAT EXERCISE Students repeat every word sound etc. said by the teacher.
- 7. **BOO BOO CATCHER GAME** Teacher says words in order making several errors Students raise hand when they hear a mistake.
- 8. TIMED READING Time several students on how fast they can say the list Write on board.
- 9. REVIEW WORD OF THE DAY Discuss this difficult word and strategies for remembering.
- 10. VOCABULARY WORKSHEET Pass out the worksheet for this lesson for additional practice.



1ess

never

Word of the Day

eight

Lesson 26A

short i

Week 26- Monday & Tuesday

- 1. SET UP Tape "Lesson" sheets together and place in location easily seen by all students.
- 2. VOWEL SOUND PRACTICE Review the "colored" vowel sound in each word.
- 3. STOP AT THE VOWEL SOUND Teach sound made only up to the colored letter(s).
- 4. READ WORDS TO CLASS Read all words slowly emphasizing each sound.
- 5. **TEACHER / STUDENT PRACTICE** Teacher says the sound made up to the colored letter(s) Students then say entire word aloud.
- 6. COPY CAT EXERCISE Students repeat every word sound etc. said by the teacher.
- 7. **BOO BOO CATCHER GAME** Teacher says words in order making several errors Students raise hand when they hear a mistake.
- 8. TIMED READING Time several students on how fast they can say the list Write on board.
- 9. REVIEW WORD OF THE DAY Discuss this difficult word and strategies for remembering.
- 10. VOCABULARY WORKSHEET Pass out the worksheet for this lesson for additional practice.




110 Ch Word of the Day both

Lesson 26B

short i

Week 26 – Wednesday & Thursday

- 1. SET UP Tape "Lesson" sheets together and place in location easily seen by all students.
- 2. VOWEL SOUND PRACTICE Review the "colored" vowel sound in each word.
- 3. STOP AT THE VOWEL SOUND Teach sound made only up to the colored letter(s).
- 4. READ WORDS TO CLASS Read all words slowly emphasizing each sound.
- 5. **TEACHER / STUDENT PRACTICE** Teacher says the sound made up to the colored letter(s) Students then say entire word aloud.
- 6. COPY CAT EXERCISE Students repeat every word sound etc. said by the teacher.
- 7. **BOO BOO CATCHER GAME** Teacher says words in order making several errors Students raise hand when they hear a mistake.
- 8. TIMED READING Time several students on how fast they can say the list Write on board.
- 9. REVIEW WORD OF THE DAY Discuss this difficult word and strategies for remembering.
- 10. VOCABULARY WORKSHEET Pass out the worksheet for this lesson for additional practice.



dissinguished by the second se

St11

which

Word of the Day

myself

Lesson 27A

ow – long o

Week 27 - Monday & Tuesday

- 1. SET UP -Tape "Lesson" sheets together and place in location easily seen by all students.
- 2. VOWEL SOUND PRACTICE Review the "colored" vowel sound in each word.
- 3. STOP AT THE VOWEL SOUND Teach sound made only up to the colored letter(s).
- 4. READ WORDS TO CLASS Read all words slowly emphasizing each sound.
- 5. **TEACHER / STUDENT PRACTICE** Teacher says the sound made up to the colored letter(s) Students then say entire word aloud.
- 6. COPY CAT EXERCISE Students repeat every word sound etc. said by the teacher.
- 7. **BOO BOO CATCHER GAME** Teacher says words in order making several errors Students raise hand when they hear a mistake.
- 8. TIMED READING Time several students on how fast they can say the list Write on board.
- 9. REVIEW WORD OF THE DAY Discuss this difficult word and strategies for remembering.
- 10. VOCABULARY WORKSHEET Pass out the worksheet for this lesson for additional practice.



Slow



Align the bottom of the 2nd sheet in this LEVEL with red line below and tape edges

tomorrow

Word of the Day

once

Lesson 27B

ow – sound of "ou"

Week 27 – Wednesday & Thursday

- 1. SET UP Tape "Lesson" sheets together and place in location easily seen by all students.
- 2. VOWEL SOUND PRACTICE Review the "colored" vowel sound in each word.
- 3. STOP AT THE VOWEL SOUND Teach sound made only up to the colored letter(s).
- 4. READ WORDS TO CLASS Read all words slowly emphasizing each sound.
- 5. **TEACHER / STUDENT PRACTICE** Teacher says the sound made up to the colored letter(s) Students then say entire word aloud.
- 6. COPY CAT EXERCISE Students repeat every word sound etc. said by the teacher.
- 7. **BOO BOO CATCHER GAME** Teacher says words in order making several errors Students raise hand when they hear a mistake.
- 8. TIMED READING Time several students on how fast they can say the list Write on board.
- 9. REVIEW WORD OF THE DAY Discuss this difficult word and strategies for remembering.
- 10. VOCABULARY WORKSHEET Pass out the worksheet for this lesson for additional practice.



brown

Word of the Day

