Lesson 19A short a

Classroom Reading Wall Procedures

- 1. SET UP Tape the 3 "Lesson Sheets" together. Place in location easily seen by all students.
- 2. VOWEL SOUND PRACTICE Discuss the "colored" vowel sound in each word.
- 3. STOP AT THE VOWEL SOUND Teach and review this important procedure with each word.
- 4. READ WORDS TO CLASS Teacher reads all words slowly, stressing each sound.
- 5. TEACHER-STUDENT "CALL-OUT" Teacher says the sound made <u>up to</u> the colored letter(s) Students then say the entire word aloud when you point to the class.
- 6. COPY CAT EXERCISE Students repeat every word sound etc. said by the teacher.
- 7. BOO BOO CATCHER GAME Students put both hands on desk. Teacher says words in order but makes a mistake on several words. Students raise their hand when they hear a mistake.
- 8. TIMED READING Time several students on saying the list. Write their time on the board.
- 9. REVIEW WORD OF THE DAY Discuss this difficult word and strategies for remembering.
- 10. VOCABULARY WORKSHEET Pass out the special worksheet for this Lesson.
- 11. STUDENT READING WALL Students who demonstrate difficulty in learning the daily words will be able to maintain progress if given 5 minutes daily practice on the Student Reading Wall.



brass

SCrap

strap



fasten

Word of the Day

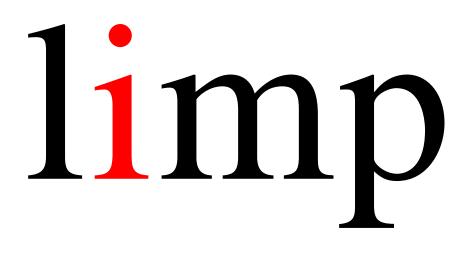
crawled

Lesson 19B short i

Classroom Reading Wall Procedures

- 1. SET UP Tape the 3 "Lesson Sheets" together. Place in location easily seen by all students.
- 2. VOWEL SOUND PRACTICE Discuss the "colored" vowel sound in each word.
- 3. STOP AT THE VOWEL SOUND Teach and review this important procedure with each word.
- 4. READ WORDS TO CLASS Teacher reads all words slowly, stressing each sound.
- 5. TEACHER-STUDENT "CALL-OUT" Teacher says the sound made <u>up to</u> the colored letter(s) Students then say the entire word aloud when you point to the class.
- 6. COPY CAT EXERCISE Students repeat every word sound etc. said by the teacher.
- 7. BOO BOO CATCHER GAME Students put both hands on desk. Teacher says words in order but makes a mistake on several words. Students raise their hand when they hear a mistake.
- 8. TIMED READING Time several students on saying the list. Write their time on the board.
- 9. REVIEW WORD OF THE DAY Discuss this difficult word and strategies for remembering.
- 10. VOCABULARY WORKSHEET Pass out the special worksheet for this Lesson.
- 11. STUDENT READING WALL Students who demonstrate difficulty in learning the daily words will be able to maintain progress if given 5 minutes daily practice on the Student Reading Wall.





swift

drift

ticket

sickness

Word of the Day

pint

Lesson 19c short o

Classroom Reading Wall Procedures


- 1. SET UP Tape the 3 "Lesson Sheets" together. Place in location easily seen by all students.
- 2. VOWEL SOUND PRACTICE Discuss the "colored" vowel sound in each word.
- 3. STOP AT THE VOWEL SOUND Teach and review this important procedure with each word.
- 4. READ WORDS TO CLASS Teacher reads all words slowly, stressing each sound.
- 5. TEACHER-STUDENT "CALL-OUT" Teacher says the sound made <u>up to</u> the colored letter(s) Students then say the entire word aloud when you point to the class.
- 6. COPY CAT EXERCISE Students repeat every word sound etc. said by the teacher.
- 7. BOO BOO CATCHER GAME Students put both hands on desk. Teacher says words in order but makes a mistake on several words. Students raise their hand when they hear a mistake.
- 8. TIMED READING Time several students on saying the list. Write their time on the board.
- 9. REVIEW WORD OF THE DAY Discuss this difficult word and strategies for remembering.
- 10. VOCABULARY WORKSHEET Pass out the special worksheet for this Lesson.
- 11. STUDENT READING WALL Students who demonstrate difficulty in learning the daily words will be able to maintain progress if given 5 minutes daily practice on the Student Reading Wall.



100SS

toss

knot



Word of the Day



Lesson 19D short u

Classroom Reading Wall Procedures

- 1. SET UP Tape the 3 "Lesson Sheets" together. Place in location easily seen by all students.
- 2. VOWEL SOUND PRACTICE Discuss the "colored" vowel sound in each word.
- 3. STOP AT THE VOWEL SOUND Teach and review this important procedure with each word.
- 4. READ WORDS TO CLASS Teacher reads all words slowly, stressing each sound.
- 5. TEACHER-STUDENT "CALL-OUT" Teacher says the sound made <u>up to</u> the colored letter(s) Students then say the entire word aloud when you point to the class.
- 6. COPY CAT EXERCISE Students repeat every word sound etc. said by the teacher.
- 7. BOO BOO CATCHER GAME Students put both hands on desk. Teacher says words in order but makes a mistake on several words. Students raise their hand when they hear a mistake.
- 8. TIMED READING Time several students on saying the list. Write their time on the board.
- 9. REVIEW WORD OF THE DAY Discuss this difficult word and strategies for remembering.
- 10. VOCABULARY WORKSHEET Pass out the special worksheet for this Lesson.
- 11. STUDENT READING WALL Students who demonstrate difficulty in learning the daily words will be able to maintain progress if given 5 minutes daily practice on the Student Reading Wall.

bud

du11


bulb

club

plum

stuff

Word of the Day



Lesson 20A

Classroom Reading Wall Procedures

- 1. SET UP Tape the 3 "Lesson Sheets" together. Place in location easily seen by all students.
- 2. VOWEL SOUND PRACTICE Discuss the "colored" vowel sound in each word.
- 3. STOP AT THE VOWEL SOUND Teach and review this important procedure with each word.
- 4. READ WORDS TO CLASS Teacher reads all words slowly, stressing each sound.
- 5. TEACHER-STUDENT "CALL-OUT" Teacher says the sound made <u>up to</u> the colored letter(s) Students then say the entire word aloud when you point to the class.
- 6. COPY CAT EXERCISE Students repeat every word sound etc. said by the teacher.
- 7. BOO BOO CATCHER GAME Students put both hands on desk. Teacher says words in order but makes a mistake on several words. Students raise their hand when they hear a mistake.
- 8. TIMED READING Time several students on saying the list. Write their time on the board.
- 9. REVIEW WORD OF THE DAY Discuss this difficult word and strategies for remembering.
- 10. VOCABULARY WORKSHEET Pass out the special worksheet for this Lesson.
- 11. STUDENT READING WALL Students who demonstrate difficulty in learning the daily words will be able to maintain progress if given 5 minutes daily practice on the Student Reading Wall.

eve

brave

paste

cube

snake

flame

Word of the Day

private

Lesson 20B

1 Consonant Rule Exceptions (short i)

Classroom Reading Wall Procedures

- 1. SET UP Tape the 3 "Lesson Sheets" together. Place in location easily seen by all students.
- 2. VOWEL SOUND PRACTICE Discuss the "colored" vowel sound in each word.
- 3. STOP AT THE VOWEL SOUND Teach and review this important procedure with each word.
- 4. READ WORDS TO CLASS Teacher reads all words slowly, stressing each sound.
- 5. TEACHER-STUDENT "CALL-OUT" Teacher says the sound made <u>up to</u> the colored letter(s) Students then say the entire word aloud when you point to the class.
- 6. COPY CAT EXERCISE Students repeat every word sound etc. said by the teacher.
- 7. BOO BOO CATCHER GAME Students put both hands on desk. Teacher says words in order but makes a mistake on several words. Students raise their hand when they hear a mistake.
- 8. TIMED READING Time several students on saying the list. Write their time on the board.
- 9. REVIEW WORD OF THE DAY Discuss this difficult word and strategies for remembering.
- 10. VOCABULARY WORKSHEET Pass out the special worksheet for this Lesson.
- 11. STUDENT READING WALL Students who demonstrate difficulty in learning the daily words will be able to maintain progress if given 5 minutes daily practice on the Student Reading Wall.

belong



develop

remove

details

Word of the Day



Lesson 20c

2 Consonant Rule

Classroom Reading Wall Procedures

- 1. SET UP Tape the 3 "Lesson Sheets" together. Place in location easily seen by all students.
- 2. VOWEL SOUND PRACTICE Discuss the "colored" vowel sound in each word.
- 3. STOP AT THE VOWEL SOUND Teach and review this important procedure with each word.
- 4. READ WORDS TO CLASS Teacher reads all words slowly, stressing each sound.
- 5. TEACHER-STUDENT "CALL-OUT" Teacher says the sound made <u>up to</u> the colored letter(s) Students then say the entire word aloud when you point to the class.
- 6. COPY CAT EXERCISE Students repeat every word sound etc. said by the teacher.
- 7. BOO BOO CATCHER GAME Students put both hands on desk. Teacher says words in order but makes a mistake on several words. Students raise their hand when they hear a mistake.
- 8. TIMED READING Time several students on saying the list. Write their time on the board.

9. REVIEW WORD OF THE DAY – Discuss this difficult word and strategies for remembering.

10. VOCABULARY WORKSHEET – Pass out the special worksheet for this Lesson.

11. STUDENT READING WALL – Students who demonstrate difficulty in learning the daily words will be able to maintain progress if given 5 minutes daily practice on the Student Reading Wall.

attic

offer

suffer

valley

dentist

blossom

Word of the Day

addition

Lesson 20D

"le" "al" ending

Classroom Reading Wall Procedures

- 1. SET UP Tape the 3 "Lesson Sheets" together. Place in location easily seen by all students.
- 2. VOWEL SOUND PRACTICE Discuss the "colored" vowel sound in each word.
- 3. STOP AT THE VOWEL SOUND Teach and review this important procedure with each word.
- 4. READ WORDS TO CLASS Teacher reads all words slowly, stressing each sound.
- 5. TEACHER-STUDENT "CALL-OUT" Teacher says the sound made <u>up to</u> the colored letter(s) Students then say the entire word aloud when you point to the class.
- 6. COPY CAT EXERCISE Students repeat every word sound etc. said by the teacher.
- 7. BOO BOO CATCHER GAME Students put both hands on desk. Teacher says words in order but makes a mistake on several words. Students raise their hand when they hear a mistake.
- 8. TIMED READING Time several students on saying the list. Write their time on the board.
- 9. REVIEW WORD OF THE DAY Discuss this difficult word and strategies for remembering.
- 10. VOCABULARY WORKSHEET Pass out the special worksheet for this Lesson.
- 11. STUDENT READING WALL Students who demonstrate difficulty in learning the daily words will be able to maintain progress if given 5 minutes daily practice on the Student Reading Wall.

rattle

vegetable

bundle

cradle

rif C

mammal

Word of the Day

factual

Lesson 21A Final-e Rule

Classroom Reading Wall Procedures

- 1. SET UP Tape the 3 "Lesson Sheets" together. Place in location easily seen by all students.
- 2. VOWEL SOUND PRACTICE Discuss the "colored" vowel sound in each word.
- 3. STOP AT THE VOWEL SOUND Teach and review this important procedure with each word.
- 4. READ WORDS TO CLASS Teacher reads all words slowly, stressing each sound.
- 5. TEACHER-STUDENT "CALL-OUT" Teacher says the sound made <u>up to</u> the colored letter(s) Students then say the entire word aloud when you point to the class.
- 6. COPY CAT EXERCISE Students repeat every word sound etc. said by the teacher.
- 7. BOO BOO CATCHER GAME Students put both hands on desk. Teacher says words in order but makes a mistake on several words. Students raise their hand when they hear a mistake.
- 8. TIMED READING Time several students on saying the list. Write their time on the board.

9. REVIEW WORD OF THE DAY – Discuss this difficult word and strategies for remembering.

10. VOCABULARY WORKSHEET – Pass out the special worksheet for this Lesson.

11. STUDENT READING WALL – Students who demonstrate difficulty in learning the daily words will be able to maintain progress if given 5 minutes daily practice on the Student Reading Wall.

hire

grave

pride

tribe

Stare

behave

Word of the Day

rinse

Lesson 21B

ee – ea (long e)

Classroom Reading Wall Procedures

- 1. SET UP Tape the 3 "Lesson Sheets" together. Place in location easily seen by all students.
- 2. VOWEL SOUND PRACTICE Discuss the "colored" vowel sound in each word.
- 3. STOP AT THE VOWEL SOUND Teach and review this important procedure with each word.
- 4. READ WORDS TO CLASS Teacher reads all words slowly, stressing each sound.
- 5. TEACHER-STUDENT "CALL-OUT" Teacher says the sound made <u>up to</u> the colored letter(s) Students then say the entire word aloud when you point to the class.
- 6. COPY CAT EXERCISE Students repeat every word sound etc. said by the teacher.
- 7. BOO BOO CATCHER GAME Students put both hands on desk. Teacher says words in order but makes a mistake on several words. Students raise their hand when they hear a mistake.
- 8. TIMED READING Time several students on saying the list. Write their time on the board.
- 9. REVIEW WORD OF THE DAY Discuss this difficult word and strategies for remembering.
- 10. VOCABULARY WORKSHEET Pass out the special worksheet for this Lesson.
- 11. STUDENT READING WALL Students who demonstrate difficulty in learning the daily words will be able to maintain progress if given 5 minutes daily practice on the Student Reading Wall.



SWeep

sweeter

peas



Stream

Word of the Day

nearly

Lesson 21c

Classroom Reading Wall Procedures

- 1. SET UP Tape the 3 "Lesson Sheets" together. Place in location easily seen by all students.
- 2. VOWEL SOUND PRACTICE Discuss the "colored" vowel sound in each word.
- 3. STOP AT THE VOWEL SOUND Teach and review this important procedure with each word.
- 4. READ WORDS TO CLASS Teacher reads all words slowly, stressing each sound.
- 5. TEACHER-STUDENT "CALL-OUT" Teacher says the sound made <u>up to</u> the colored letter(s) Students then say the entire word aloud when you point to the class.
- 6. COPY CAT EXERCISE Students repeat every word sound etc. said by the teacher.
- 7. BOO BOO CATCHER GAME Students put both hands on desk. Teacher says words in order but makes a mistake on several words. Students raise their hand when they hear a mistake.
- 8. TIMED READING Time several students on saying the list. Write their time on the board.
- 9. REVIEW WORD OF THE DAY Discuss this difficult word and strategies for remembering.
- 10. VOCABULARY WORKSHEET Pass out the special worksheet for this Lesson.
- 11. STUDENT READING WALL Students who demonstrate difficulty in learning the daily words will be able to maintain progress if given 5 minutes daily practice on the Student Reading Wall.

field

chief

thief

nece

brief

relief

Word of the Day

friendship

Lesson 21D

ea (short e)

Classroom Reading Wall Procedures

- 1. SET UP Tape the 3 "Lesson Sheets" together. Place in location easily seen by all students.
- 2. VOWEL SOUND PRACTICE Discuss the "colored" vowel sound in each word.
- 3. STOP AT THE VOWEL SOUND Teach and review this important procedure with each word.
- 4. READ WORDS TO CLASS Teacher reads all words slowly, stressing each sound.
- 5. TEACHER-STUDENT "CALL-OUT" Teacher says the sound made <u>up to</u> the colored letter(s) Students then say the entire word aloud when you point to the class.
- 6. COPY CAT EXERCISE Students repeat every word sound etc. said by the teacher.
- 7. BOO BOO CATCHER GAME Students put both hands on desk. Teacher says words in order but makes a mistake on several words. Students raise their hand when they hear a mistake.
- 8. TIMED READING Time several students on saying the list. Write their time on the board.
- 9. REVIEW WORD OF THE DAY Discuss this difficult word and strategies for remembering.
- 10. VOCABULARY WORKSHEET Pass out the special worksheet for this Lesson.
- 11. STUDENT READING WALL Students who demonstrate difficulty in learning the daily words will be able to maintain progress if given 5 minutes daily practice on the Student Reading Wall.

feather

weather

sweater

spread

pleasure

pleasant

Word of the Day

measurement

Lesson 22A

1 Consonant Rule

Classroom Reading Wall Procedures

- 1. SET UP Tape the 3 "Lesson Sheets" together. Place in location easily seen by all students.
- 2. VOWEL SOUND PRACTICE Discuss the "colored" vowel sound in each word.
- 3. STOP AT THE VOWEL SOUND Teach and review this important procedure with each word.
- 4. READ WORDS TO CLASS Teacher reads all words slowly, stressing each sound.
- 5. TEACHER-STUDENT "CALL-OUT" Teacher says the sound made <u>up to</u> the colored letter(s) Students then say the entire word aloud when you point to the class.
- 6. COPY CAT EXERCISE Students repeat every word sound etc. said by the teacher.
- 7. BOO BOO CATCHER GAME Students put both hands on desk. Teacher says words in order but makes a mistake on several words. Students raise their hand when they hear a mistake.
- 8. TIMED READING Time several students on saying the list. Write their time on the board.
- 9. REVIEW WORD OF THE DAY Discuss this difficult word and strategies for remembering.
- 10. VOCABULARY WORKSHEET Pass out the special worksheet for this Lesson.
- 11. STUDENT READING WALL Students who demonstrate difficulty in learning the daily words will be able to maintain progress if given 5 minutes daily practice on the Student Reading Wall.

future

museum

climate

frequent

sidewalk

sequence

Word of the Day

planet

Lesson 22B

2 Consonant Rule

Classroom Reading Wall Procedures

- 1. SET UP Tape the 3 "Lesson Sheets" together. Place in location easily seen by all students.
- 2. VOWEL SOUND PRACTICE Discuss the "colored" vowel sound in each word.
- 3. STOP AT THE VOWEL SOUND Teach and review this important procedure with each word.
- 4. READ WORDS TO CLASS Teacher reads all words slowly, stressing each sound.
- 5. TEACHER-STUDENT "CALL-OUT" Teacher says the sound made <u>up to</u> the colored letter(s) Students then say the entire word aloud when you point to the class.
- 6. COPY CAT EXERCISE Students repeat every word sound etc. said by the teacher.
- 7. BOO BOO CATCHER GAME Students put both hands on desk. Teacher says words in order but makes a mistake on several words. Students raise their hand when they hear a mistake.
- 8. TIMED READING Time several students on saying the list. Write their time on the board.
- 9. REVIEW WORD OF THE DAY Discuss this difficult word and strategies for remembering.
- 10. VOCABULARY WORKSHEET Pass out the special worksheet for this Lesson.
- 11. STUDENT READING WALL Students who demonstrate difficulty in learning the daily words will be able to maintain progress if given 5 minutes daily practice on the Student Reading Wall.

zipper

rocket

upset

public

language

principal

Word of the Day

dessert

Lesson 22c

ow (2 sounds – long o & ou)

Classroom Reading Wall Procedures

- 1. SET UP Tape the 3 "Lesson Sheets" together. Place in location easily seen by all students.
- 2. VOWEL SOUND PRACTICE Discuss the "colored" vowel sound in each word.
- 3. STOP AT THE VOWEL SOUND Teach and review this important procedure with each word.
- 4. READ WORDS TO CLASS Teacher reads all words slowly, stressing each sound.
- 5. TEACHER-STUDENT "CALL-OUT" Teacher says the sound made <u>up to</u> the colored letter(s) Students then say the entire word aloud when you point to the class.
- 6. COPY CAT EXERCISE Students repeat every word sound etc. said by the teacher.
- 7. BOO BOO CATCHER GAME Students put both hands on desk. Teacher says words in order but makes a mistake on several words. Students raise their hand when they hear a mistake.
- 8. TIMED READING Time several students on saying the list. Write their time on the board.
- 9. REVIEW WORD OF THE DAY Discuss this difficult word and strategies for remembering.
- 10. VOCABULARY WORKSHEET Pass out the special worksheet for this Lesson.
- 11. STUDENT READING WALL Students who demonstrate difficulty in learning the daily words will be able to maintain progress if given 5 minutes daily practice on the Student Reading Wall.





Sparrow

plow

ctown

frown

Word of the Day



Lesson 22D

gy - dy - ty - ry - ny

Classroom Reading Wall Procedures

- 1. SET UP Tape the 3 "Lesson Sheets" together. Place in location easily seen by all students.
- 2. VOWEL SOUND PRACTICE Discuss the "colored" vowel sound in each word.
- 3. STOP AT THE VOWEL SOUND Teach and review this important procedure with each word.
- 4. READ WORDS TO CLASS Teacher reads all words slowly, stressing each sound.
- 5. TEACHER-STUDENT "CALL-OUT" Teacher says the sound made <u>up to</u> the colored letter(s) Students then say the entire word aloud when you point to the class.
- 6. COPY CAT EXERCISE Students repeat every word sound etc. said by the teacher.
- 7. BOO BOO CATCHER GAME Students put both hands on desk. Teacher says words in order but makes a mistake on several words. Students raise their hand when they hear a mistake.
- 8. TIMED READING Time several students on saying the list. Write their time on the board.
- 9. REVIEW WORD OF THE DAY Discuss this difficult word and strategies for remembering.
- 10. VOCABULARY WORKSHEET Pass out the special worksheet for this Lesson.
- 11. STUDENT READING WALL Students who demonstrate difficulty in learning the daily words will be able to maintain progress if given 5 minutes daily practice on the Student Reading Wall.

buggy



mighty

century

company

electricity

Word of the Day

supply

Lesson 23A

G-Rule (e/i after "g" makes "j" sound)

Classroom Reading Wall Procedures

- 1. SET UP Tape the 3 "Lesson Sheets" together. Place in location easily seen by all students.
- 2. VOWEL SOUND PRACTICE Discuss the "colored" vowel sound in each word.
- 3. STOP AT THE VOWEL SOUND Teach and review this important procedure with each word.
- 4. READ WORDS TO CLASS Teacher reads all words slowly, stressing each sound.
- 5. TEACHER-STUDENT "CALL-OUT" Teacher says the sound made <u>up to</u> the colored letter(s) Students then say the entire word aloud when you point to the class.
- 6. COPY CAT EXERCISE Students repeat every word sound etc. said by the teacher.
- 7. BOO BOO CATCHER GAME Students put both hands on desk. Teacher says words in order but makes a mistake on several words. Students raise their hand when they hear a mistake.
- 8. TIMED READING Time several students on saying the list. Write their time on the board.
- 9. REVIEW WORD OF THE DAY Discuss this difficult word and strategies for remembering.
- 10. VOCABULARY WORKSHEET Pass out the special worksheet for this Lesson.
- 11. STUDENT READING WALL Students who demonstrate difficulty in learning the daily words will be able to maintain progress if given 5 minutes daily practice on the Student Reading Wall.



general

strange

package

imagine

emergency

Word of the Day

eager

Lesson 23B Final-e Rule

Classroom Reading Wall Procedures

- 1. SET UP Tape the 3 "Lesson Sheets" together. Place in location easily seen by all students.
- 2. VOWEL SOUND PRACTICE Discuss the "colored" vowel sound in each word.
- 3. STOP AT THE VOWEL SOUND Teach and review this important procedure with each word.
- 4. READ WORDS TO CLASS Teacher reads all words slowly, stressing each sound.
- 5. TEACHER-STUDENT "CALL-OUT" Teacher says the sound made <u>up to</u> the colored letter(s) Students then say the entire word aloud when you point to the class.
- 6. COPY CAT EXERCISE Students repeat every word sound etc. said by the teacher.
- 7. BOO BOO CATCHER GAME Students put both hands on desk. Teacher says words in order but makes a mistake on several words. Students raise their hand when they hear a mistake.
- 8. TIMED READING Time several students on saying the list. Write their time on the board.
- 9. REVIEW WORD OF THE DAY Discuss this difficult word and strategies for remembering.
- 10. VOCABULARY WORKSHEET Pass out the special worksheet for this Lesson.
- 11. STUDENT READING WALL Students who demonstrate difficulty in learning the daily words will be able to maintain progress if given 5 minutes daily practice on the Student Reading Wall.

pave

Cure

strike

parade

sunshine

complete

Word of the Day



Lesson 23c ee (long e)

Classroom Reading Wall Procedures

- 1. SET UP Tape the 3 "Lesson Sheets" together. Place in location easily seen by all students.
- 2. VOWEL SOUND PRACTICE Discuss the "colored" vowel sound in each word.
- 3. STOP AT THE VOWEL SOUND Teach and review this important procedure with each word.
- 4. READ WORDS TO CLASS Teacher reads all words slowly, stressing each sound.
- 5. TEACHER-STUDENT "CALL-OUT" Teacher says the sound made <u>up to</u> the colored letter(s) Students then say the entire word aloud when you point to the class.
- 6. COPY CAT EXERCISE Students repeat every word sound etc. said by the teacher.
- 7. BOO BOO CATCHER GAME Students put both hands on desk. Teacher says words in order but makes a mistake on several words. Students raise their hand when they hear a mistake.
- 8. TIMED READING Time several students on saying the list. Write their time on the board.
- 9. REVIEW WORD OF THE DAY Discuss this difficult word and strategies for remembering.
- 10. VOCABULARY WORKSHEET Pass out the special worksheet for this Lesson.

11. STUDENT READING WALL – Students who demonstrate difficulty in learning the daily words will be able to maintain progress if given 5 minutes daily practice on the Student Reading Wall.



peep

sheet

speech

agreeable

Word of the Day

received

Lesson 23D

ee – ea (long e)

Classroom Reading Wall Procedures

SET UP – Tape the 3 "Lesson Sheets" together. Place in location easily seen by all students.

- 1. VOWEL SOUND PRACTICE Discuss the "colored" vowel sound in each word.
- 2. STOP AT THE VOWEL SOUND Teach and review this important procedure with each word.
- 3. READ WORDS TO CLASS Teacher reads all words slowly, stressing each sound.
- 4. TEACHER-STUDENT "CALL-OUT" Teacher says the sound made <u>up to</u> the colored letter(s) Students then say the entire word aloud when you point to the class.
- 5. COPY CAT EXERCISE Students repeat every word sound etc. said by the teacher.
- 6. BOO BOO CATCHER GAME Students put both hands on desk. Teacher says words in order but makes a mistake on several words. Students raise their hand when they hear a mistake.
- 7. TIMED READING Time several students on saying the list. Write their time on the board.
- 8. REVIEW WORD OF THE DAY Discuss this difficult word and strategies for remembering.
- 9. VOCABULARY WORKSHEET Pass out the special worksheet for this Lesson.
- 10. STUDENT READING WALL Students who demonstrate difficulty in learning the daily words will be able to maintain progress if given 5 minutes daily practice on the Student Reading Wall.

Seek

Seems

pioneer

neat

tease

Weave

Word of the Day

ugliest

Lesson 24A

ry – ly end

Classroom Reading Wall Procedures

- 1. SET UP Tape the 3 "Lesson Sheets" together. Place in location easily seen by all students.
- 2. VOWEL SOUND PRACTICE Discuss the "colored" vowel sound in each word.
- 3. STOP AT THE VOWEL SOUND Teach and review this important procedure with each word.
- 4. READ WORDS TO CLASS Teacher reads all words slowly, stressing each sound.
- 5. TEACHER-STUDENT "CALL-OUT" Teacher says the sound made <u>up to</u> the colored letter(s) Students then say the entire word aloud when you point to the class.
- 6. COPY CAT EXERCISE Students repeat every word sound etc. said by the teacher.
- 7. BOO BOO CATCHER GAME Students put both hands on desk. Teacher says words in order but makes a mistake on several words. Students raise their hand when they hear a mistake.
- 8. TIMED READING Time several students on saying the list. Write their time on the board.
- 9. REVIEW WORD OF THE DAY Discuss this difficult word and strategies for remembering.
- 10. VOCABULARY WORKSHEET Pass out the special worksheet for this Lesson.
- 11. STUDENT READING WALL Students who demonstrate difficulty in learning the daily words will be able to maintain progress if given 5 minutes daily practice on the Student Reading Wall.





factory

carelessly

secretary

especially

Word of the Day

denv

Lesson 24B

ou exceptions

Classroom Reading Wall Procedures

- 1. SET UP Tape the 3 "Lesson Sheets" together. Place in location easily seen by all students.
- 2. VOWEL SOUND PRACTICE Discuss the "colored" vowel sound in each word.
- 3. STOP AT THE VOWEL SOUND Teach and review this important procedure with each word.
- 4. READ WORDS TO CLASS Teacher reads all words slowly, stressing each sound.
- 5. TEACHER-STUDENT "CALL-OUT" Teacher says the sound made <u>up to</u> the colored letter(s) Students then say the entire word aloud when you point to the class.
- 6. COPY CAT EXERCISE Students repeat every word sound etc. said by the teacher.
- 7. BOO BOO CATCHER GAME Students put both hands on desk. Teacher says words in order but makes a mistake on several words. Students raise their hand when they hear a mistake.
- 8. TIMED READING Time several students on saying the list. Write their time on the board.
- 9. REVIEW WORD OF THE DAY Discuss this difficult word and strategies for remembering.
- 10. VOCABULARY WORKSHEET Pass out the special worksheet for this Lesson.
- 11. STUDENT READING WALL Students who demonstrate difficulty in learning the daily words will be able to maintain progress if given 5 minutes daily practice on the Student Reading Wall.

SOUP



tough

court

COUTSE

throughout

Word of the Day

route

Lesson 24c

tion ture

Classroom Reading Wall Procedures

- 1. SET UP Tape the 3 "Lesson Sheets" together. Place in location easily seen by all students.
- 2. VOWEL SOUND PRACTICE Discuss the "colored" vowel sound in each word.
- 3. STOP AT THE VOWEL SOUND Teach and review this important procedure with each word.
- 4. READ WORDS TO CLASS Teacher reads all words slowly, stressing each sound.
- 5. TEACHER-STUDENT "CALL-OUT" Teacher says the sound made <u>up to</u> the colored letter(s) Students then say the entire word aloud when you point to the class.
- 6. COPY CAT EXERCISE Students repeat every word sound etc. said by the teacher.
- 7. BOO BOO CATCHER GAME Students put both hands on desk. Teacher says words in order but makes a mistake on several words. Students raise their hand when they hear a mistake.
- 8. TIMED READING Time several students on saying the list. Write their time on the board.
- 9. REVIEW WORD OF THE DAY Discuss this difficult word and strategies for remembering.
- 10. VOCABULARY WORKSHEET Pass out the special worksheet for this Lesson.
- 11. STUDENT READING WALL Students who demonstrate difficulty in learning the daily words will be able to maintain progress if given 5 minutes daily practice on the Student Reading Wall.

action

direction

Vacation

nature

furniture

adventure

Word of the Day



Lesson 24D

1 Consonant Rule

Classroom Reading Wall Procedures

- 1. SET UP Tape the 3 "Lesson Sheets" together. Place in location easily seen by all students.
- 2. VOWEL SOUND PRACTICE Discuss the "colored" vowel sound in each word.
- 3. STOP AT THE VOWEL SOUND Teach and review this important procedure with each word.
- 4. READ WORDS TO CLASS Teacher reads all words slowly, stressing each sound.
- 5. TEACHER-STUDENT "CALL-OUT" Teacher says the sound made <u>up to</u> the colored letter(s) Students then say the entire word aloud when you point to the class.
- 6. COPY CAT EXERCISE Students repeat every word sound etc. said by the teacher.
- 7. BOO BOO CATCHER GAME Students put both hands on desk. Teacher says words in order but makes a mistake on several words. Students raise their hand when they hear a mistake.
- 8. TIMED READING Time several students on saying the list. Write their time on the board.
- 9. REVIEW WORD OF THE DAY Discuss this difficult word and strategies for remembering.
- 10. VOCABULARY WORKSHEET Pass out the special worksheet for this Lesson.
- 11. STUDENT READING WALL Students who demonstrate difficulty in learning the daily words will be able to maintain progress if given 5 minutes daily practice on the Student Reading Wall.

ruler

pupil

spider

record

patient

Word of the Day



Word of the Day



Lesson 25A

ar or er

Classroom Reading Wall Procedures

- 1. SET UP Tape the 3 "Lesson Sheets" together. Place in location easily seen by all students.
- 2. VOWEL SOUND PRACTICE Discuss the "colored" vowel sound in each word.
- 3. STOP AT THE VOWEL SOUND Teach and review this important procedure with each word.
- 4. READ WORDS TO CLASS Teacher reads all words slowly, stressing each sound.
- 5. TEACHER-STUDENT "CALL-OUT" Teacher says the sound made <u>up to</u> the colored letter(s) Students then say the entire word aloud when you point to the class.
- 6. COPY CAT EXERCISE Students repeat every word sound etc. said by the teacher.
- 7. BOO BOO CATCHER GAME Students put both hands on desk. Teacher says words in order but makes a mistake on several words. Students raise their hand when they hear a mistake.
- 8. TIMED READING Time several students on saying the list. Write their time on the board.
- 9. REVIEW WORD OF THE DAY Discuss this difficult word and strategies for remembering.
- 10. VOCABULARY WORKSHEET Pass out the special worksheet for this Lesson.
- 11. STUDENT READING WALL Students who demonstrate difficulty in learning the daily words will be able to maintain progress if given 5 minutes daily practice on the Student Reading Wall.

harvest

darling

order

ongan

tender

traveler

Word of the Day

arrest

Lesson 25B

er ur

Classroom Reading Wall Procedures

1. SET UP - Tape the 3 "Lesson Sheets" together. Place in location easily seen by all students.

- 2. VOWEL SOUND PRACTICE Discuss the "colored" vowel sound in each word.
- 3. STOP AT THE VOWEL SOUND Teach and review this important procedure with each word.
- 4. READ WORDS TO CLASS Teacher reads all words slowly, stressing each sound.
- 5. TEACHER-STUDENT "CALL-OUT" Teacher says the sound made <u>up to</u> the colored letter(s) Students then say the entire word aloud when you point to the class.
- 6. COPY CAT EXERCISE Students repeat every word sound etc. said by the teacher.
- 7. BOO BOO CATCHER GAME Students put both hands on desk. Teacher says words in order but makes a mistake on several words. Students raise their hand when they hear a mistake.
- 8. TIMED READING Time several students on saying the list. Write their time on the board.
- 9. REVIEW WORD OF THE DAY Discuss this difficult word and strategies for remembering.
- 10. VOCABULARY WORKSHEET Pass out the special worksheet for this Lesson.
- 11. STUDENT READING WALL Students who demonstrate difficulty in learning the daily words will be able to maintain progress if given 5 minutes daily practice on the Student Reading Wall.

prayer

eraser

blut

turnip

surface

hamburger

Word of the Day

southern

Lesson 25c

or ar (ending) - sound of "er"

Classroom Reading Wall Procedures

- 1. SET UP Tape the 3 "Lesson Sheets" together. Place in location easily seen by all students.
- 2. VOWEL SOUND PRACTICE Discuss the "colored" vowel sound in each word.
- 3. STOP AT THE VOWEL SOUND Teach and review this important procedure with each word.
- 4. READ WORDS TO CLASS Teacher reads all words slowly, stressing each sound.
- 5. TEACHER-STUDENT "CALL-OUT" Teacher says the sound made <u>up to</u> the colored letter(s) Students then say the entire word aloud when you point to the class.
- 6. COPY CAT EXERCISE Students repeat every word sound etc. said by the teacher.
- 7. BOO BOO CATCHER GAME Students put both hands on desk. Teacher says words in order but makes a mistake on several words. Students raise their hand when they hear a mistake.
- 8. TIMED READING Time several students on saying the list. Write their time on the board.
- 9. REVIEW WORD OF THE DAY Discuss this difficult word and strategies for remembering.
- 10. VOCABULARY WORKSHEET Pass out the special worksheet for this Lesson.
- 11. STUDENT READING WALL Students who demonstrate difficulty in learning the daily words will be able to maintain progress if given 5 minutes daily practice on the Student Reading Wall.



honor

senior

similar

Word of the Day

similarity

Word of the Day

poor

Lesson 25D

2 Consonant Rule

Classroom Reading Wall Procedures

- 1. SET UP Tape the 3 "Lesson Sheets" together. Place in location easily seen by all students.
- 2. VOWEL SOUND PRACTICE Discuss the "colored" vowel sound in each word.
- 3. STOP AT THE VOWEL SOUND Teach and review this important procedure with each word.
- 4. READ WORDS TO CLASS Teacher reads all words slowly, stressing each sound.
- 5. TEACHER-STUDENT "CALL-OUT" Teacher says the sound made <u>up to</u> the colored letter(s) Students then say the entire word aloud when you point to the class.
- 6. COPY CAT EXERCISE Students repeat every word sound etc. said by the teacher.
- 7. BOO BOO CATCHER GAME Students put both hands on desk. Teacher says words in order but makes a mistake on several words. Students raise their hand when they hear a mistake.
- 8. TIMED READING Time several students on saying the list. Write their time on the board.
- 9. REVIEW WORD OF THE DAY Discuss this difficult word and strategies for remembering.
- 10. VOCABULARY WORKSHEET Pass out the special worksheet for this Lesson.
- 11. STUDENT READING WALL Students who demonstrate difficulty in learning the daily words will be able to maintain progress if given 5 minutes daily practice on the Student Reading Wall.

banner

rather

expression

represent

classify

mathematics

Word of the Day



Lesson 26A C-Rule

Classroom Reading Wall Procedures

- 1. SET UP Tape the 3 "Lesson Sheets" together. Place in location easily seen by all students.
- 2. VOWEL SOUND PRACTICE Discuss the "colored" vowel sound in each word.
- 3. STOP AT THE VOWEL SOUND Teach and review this important procedure with each word.
- 4. READ WORDS TO CLASS Teacher reads all words slowly, stressing each sound.
- 5. TEACHER-STUDENT "CALL-OUT" Teacher says the sound made <u>up to</u> the colored letter(s) Students then say the entire word aloud when you point to the class.
- 6. COPY CAT EXERCISE Students repeat every word sound etc. said by the teacher.
- 7. BOO BOO CATCHER GAME Students put both hands on desk. Teacher says words in order but makes a mistake on several words. Students raise their hand when they hear a mistake.
- 8. TIMED READING Time several students on saying the list. Write their time on the board.
- 9. REVIEW WORD OF THE DAY Discuss this difficult word and strategies for remembering.
- 10. VOCABULARY WORKSHEET Pass out the special worksheet for this Lesson.
- 11. STUDENT READING WALL Students who demonstrate difficulty in learning the daily words will be able to maintain progress if given 5 minutes daily practice on the Student Reading Wall.

dancer

sincere

difference

reduce

accident

Word of the Day

chemical

Lesson 26B Final-a Rule

Classroom Reading Wall Procedures

- 1. SET UP Tape the 3 "Lesson Sheets" together. Place in location easily seen by all students.
- 2. VOWEL SOUND PRACTICE Discuss the "colored" vowel sound in each word.
- 3. STOP AT THE VOWEL SOUND Teach and review this important procedure with each word.
- 4. READ WORDS TO CLASS Teacher reads all words slowly, stressing each sound.
- 5. TEACHER-STUDENT "CALL-OUT" Teacher says the sound made <u>up to</u> the colored letter(s) Students then say the entire word aloud when you point to the class.
- 6. COPY CAT EXERCISE Students repeat every word sound etc. said by the teacher.
- 7. BOO BOO CATCHER GAME Students put both hands on desk. Teacher says words in order but makes a mistake on several words. Students raise their hand when they hear a mistake.
- 8. TIMED READING Time several students on saying the list. Write their time on the board.
- 9. REVIEW WORD OF THE DAY Discuss this difficult word and strategies for remembering.
- 10. VOCABULARY WORKSHEET Pass out the special worksheet for this Lesson.
- 11. STUDENT READING WALL Students who demonstrate difficulty in learning the daily words will be able to maintain progress if given 5 minutes daily practice on the Student Reading Wall.

banana

sofa

gorilla

America

Cuba

Canada

Word of the Day

Sea

Lesson 26c

ea – (2 sounds - long & short e)

Classroom Reading Wall Procedures

- 1. SET UP Tape the 3 "Lesson Sheets" together. Place in location easily seen by all students.
- 2. VOWEL SOUND PRACTICE Discuss the "colored" vowel sound in each word.
- 3. STOP AT THE VOWEL SOUND Teach and review this important procedure with each word.
- 4. READ WORDS TO CLASS Teacher reads all words slowly, stressing each sound.
- 5. TEACHER-STUDENT "CALL-OUT" Teacher says the sound made <u>up to</u> the colored letter(s) Students then say the entire word aloud when you point to the class.
- 6. COPY CAT EXERCISE Students repeat every word sound etc. said by the teacher.
- 7. BOO BOO CATCHER GAME Students put both hands on desk. Teacher says words in order but makes a mistake on several words. Students raise their hand when they hear a mistake.
- 8. TIMED READING Time several students on saying the list. Write their time on the board.
- 9. REVIEW WORD OF THE DAY Discuss this difficult word and strategies for remembering.
- 10. VOCABULARY WORKSHEET Pass out the special worksheet for this Lesson.
- 11. STUDENT READING WALL Students who demonstrate difficulty in learning the daily words will be able to maintain progress if given 5 minutes daily practice on the Student Reading Wall.

beast

reason

reach

dead

death

meant

Word of the Day

treasure

Lesson 26D

Silent Letters

Classroom Reading Wall Procedures

- 1. SET UP Tape the 3 "Lesson Sheets" together. Place in location easily seen by all students.
- 2. VOWEL SOUND PRACTICE Discuss the "colored" vowel sound in each word.
- 3. STOP AT THE VOWEL SOUND Teach and review this important procedure with each word.
- 4. READ WORDS TO CLASS Teacher reads all words slowly, stressing each sound.
- 5. TEACHER-STUDENT "CALL-OUT" Teacher says the sound made <u>up to</u> the colored letter(s) Students then say the entire word aloud when you point to the class.
- 6. COPY CAT EXERCISE Students repeat every word sound etc. said by the teacher.
- 7. BOO BOO CATCHER GAME Students put both hands on desk. Teacher says words in order but makes a mistake on several words. Students raise their hand when they hear a mistake.
- 8. TIMED READING Time several students on saying the list. Write their time on the board.

9. REVIEW WORD OF THE DAY – Discuss this difficult word and strategies for remembering.

10. VOCABULARY WORKSHEET – Pass out the special worksheet for this Lesson.

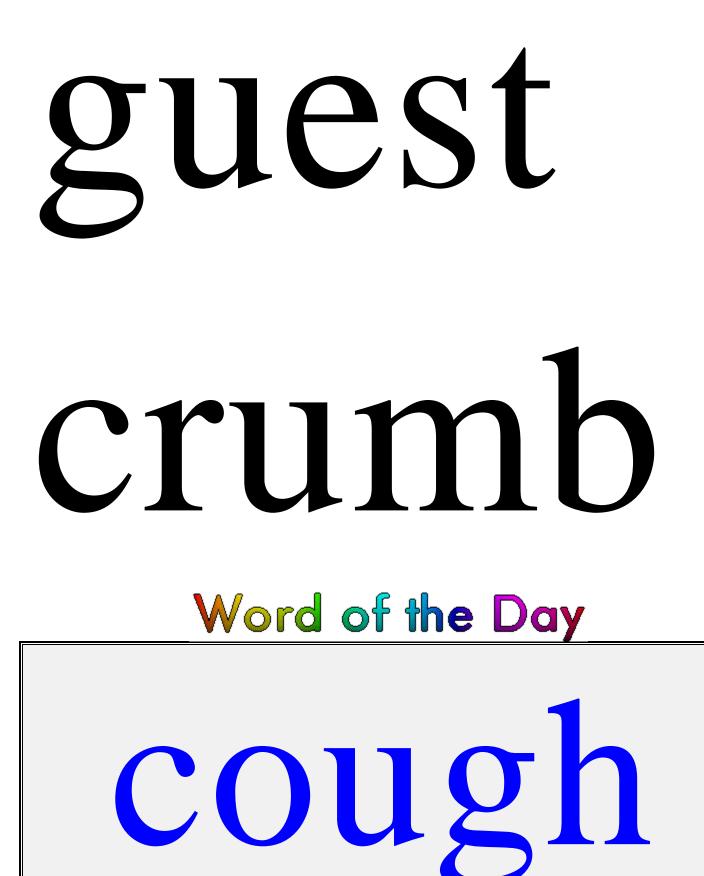
11. STUDENT READING WALL – Students who demonstrate difficulty in learning the daily words will be able to maintain progress if given 5 minutes daily practice on the Student Reading Wall.

comb



chalk

stalk



Lesson 27A G-Rule

Classroom Reading Wall Procedures

- 1. SET UP Tape the 3 "Lesson Sheets" together. Place in location easily seen by all students.
- 2. VOWEL SOUND PRACTICE Discuss the "colored" vowel sound in each word.
- 3. STOP AT THE VOWEL SOUND Teach and review this important procedure with each word.
- 4. READ WORDS TO CLASS Teacher reads all words slowly, stressing each sound.
- 5. TEACHER-STUDENT "CALL-OUT" Teacher says the sound made <u>up to</u> the colored letter(s) Students then say the entire word aloud when you point to the class.
- 6. COPY CAT EXERCISE Students repeat every word sound etc. said by the teacher.
- 7. BOO BOO CATCHER GAME Students put both hands on desk. Teacher says words in order but makes a mistake on several words. Students raise their hand when they hear a mistake.
- 8. TIMED READING Time several students on saying the list. Write their time on the board.
- 9. REVIEW WORD OF THE DAY Discuss this difficult word and strategies for remembering.
- 10. VOCABULARY WORKSHEET Pass out the special worksheet for this Lesson.
- 11. STUDENT READING WALL Students who demonstrate difficulty in learning the daily words will be able to maintain progress if given 5 minutes daily practice on the Student Reading Wall.

garage

damage

average

energy

energetic

imagine

Word of the Day



$\frac{Lesson}{ful} 27B$

Classroom Reading Wall Procedures

- 1. SET UP Tape the 3 "Lesson Sheets" together. Place in location easily seen by all students.
- 2. VOWEL SOUND PRACTICE Discuss the "colored" vowel sound in each word.
- 3. STOP AT THE VOWEL SOUND Teach and review this important procedure with each word.
- 4. READ WORDS TO CLASS Teacher reads all words slowly, stressing each sound.
- 5. TEACHER-STUDENT "CALL-OUT" Teacher says the sound made <u>up to</u> the colored letter(s) Students then say the entire word aloud when you point to the class.
- 6. COPY CAT EXERCISE Students repeat every word sound etc. said by the teacher.
- 7. BOO BOO CATCHER GAME Students put both hands on desk. Teacher says words in order but makes a mistake on several words. Students raise their hand when they hear a mistake.
- 8. TIMED READING Time several students on saying the list. Write their time on the board.
- 9. REVIEW WORD OF THE DAY Discuss this difficult word and strategies for remembering.
- 10. VOCABULARY WORKSHEET Pass out the special worksheet for this Lesson.
- 11. STUDENT READING WALL Students who demonstrate difficulty in learning the daily words will be able to maintain progress if given 5 minutes daily practice on the Student Reading Wall.

cheerful

harmful

truthful

powerful

forgetful

thoughtful

Word of the Day

fuel

Lesson 27c

less - ness

Classroom Reading Wall Procedures

- 1. SET UP Tape the 3 "Lesson Sheets" together. Place in location easily seen by all students.
- 2. VOWEL SOUND PRACTICE Discuss the "colored" vowel sound in each word.
- 3. STOP AT THE VOWEL SOUND Teach and review this important procedure with each word.
- 4. READ WORDS TO CLASS Teacher reads all words slowly, stressing each sound.
- 5. TEACHER-STUDENT "CALL-OUT" Teacher says the sound made <u>up to</u> the colored letter(s) Students then say the entire word aloud when you point to the class.
- 6. COPY CAT EXERCISE Students repeat every word sound etc. said by the teacher.
- 7. BOO BOO CATCHER GAME Students put both hands on desk. Teacher says words in order but makes a mistake on several words. Students raise their hand when they hear a mistake.
- 8. TIMED READING Time several students on saying the list. Write their time on the board.
- 9. REVIEW WORD OF THE DAY Discuss this difficult word and strategies for remembering.
- 10. VOCABULARY WORKSHEET Pass out the special worksheet for this Lesson.
- 11. STUDENT READING WALL Students who demonstrate difficulty in learning the daily words will be able to maintain progress if given 5 minutes daily practice on the Student Reading Wall.

careless

hopeless

fearless

sadness

hardness

kindness

Word of the Day

carelessness

Lesson 27D

tion - ture

Classroom Reading Wall Procedures

- 1. SET UP Tape the 3 "Lesson Sheets" together. Place in location easily seen by all students.
- 2. VOWEL SOUND PRACTICE Discuss the "colored" vowel sound in each word.
- 3. STOP AT THE VOWEL SOUND Teach and review this important procedure with each word.
- 4. READ WORDS TO CLASS Teacher reads all words slowly, stressing each sound.
- 5. TEACHER-STUDENT "CALL-OUT" Teacher says the sound made <u>up to</u> the colored letter(s) Students then say the entire word aloud when you point to the class.
- 6. COPY CAT EXERCISE Students repeat every word sound etc. said by the teacher.
- 7. BOO BOO CATCHER GAME Students put both hands on desk. Teacher says words in order but makes a mistake on several words. Students raise their hand when they hear a mistake.
- 8. TIMED READING Time several students on saying the list. Write their time on the board.
- 9. REVIEW WORD OF THE DAY Discuss this difficult word and strategies for remembering.
- 10. VOCABULARY WORKSHEET Pass out the special worksheet for this Lesson.
- 11. STUDENT READING WALL Students who demonstrate difficulty in learning the daily words will be able to maintain progress if given 5 minutes daily practice on the Student Reading Wall.

subtraction

multiplication

pollution

capture

temperature

adventure

Word of the Day

