### Classroom Reading Wall

### Grade 4

### 2<sup>nd</sup> Nine Week Period

### Lesson 10A Describe Attractiveness Week 10 – Monday

### Classroom Reading Wall Procedures:

1. REVIEW

Be sure to take several minutes to review the previous day's words before beginning this new list.

- BEGIN NEW LIST DISCUSS WORD CATEGORY
   Discuss the topic heading for the lesson category (above in red) including why the words are related and issues surrounding the topic.
- 3. VOWEL SOUND ANALYSIS

Ask students if they can find any vowel sounds or reading rules that will help with "figuring-out" each word.

4. COPY CAT EXERCISE

Teacher begins by saying "COPY CAT." When students hear this phrase they repeat every word – sound – etc. said by the teacher. This technique greatly enhances memorization of all words.

5. BOO - BOO CATCHER GAME

Students put both hands on desk. Teacher says words in order but makes a mistake on several words. Students raise hand when a mistake is heard.

- 6. TIMED READING Time several students on saying the list. Write their time on the board.
- 7. REVIEW WORD OF THE DAY Discuss this difficult word and provide strategies for remembering.
- 8. VOCABULARY WORKSHEET Pass out the vocabulary worksheet specifically designed for this Lesson.
- 9. STUDENT READING WALL

Students who demonstrate difficulty in learning the daily words will be able to maintain progress if given 10 minutes of additional "one-on-one" daily practice using the Student Reading Wall (also included in this program).

# handsome

# uglier

# prettiest

## fair

## attractive

## gorgeous

### Word of the Day

SOID

### Lesson 10B Describe Shape

### Week 10 – Tuesday

### Classroom Reading Wall Procedures:

1. REVIEW

Be sure to take several minutes to review the previous day's words before beginning this new list.

BEGIN NEW LIST - DISCUSS WORD CATEGORY
 Discuss the topic heading for the lesson category (above in red) including why the words are related and issues surrounding the topic.

### 3. VOWEL SOUND ANALYSIS

Ask students if they can find any vowel sounds or reading rules that will help with "figuring-out" each word.

### 4. COPY CAT EXERCISE

Teacher begins by saying "COPY CAT." When students hear this phrase they repeat every word – sound – etc. said by the teacher. This technique greatly enhances memorization of all words.

### 5. BOO - BOO CATCHER GAME

Students put both hands on desk. Teacher says words in order but makes a mistake on several words. Students raise hand when a mistake is heard.

- 6. TIMED READING Time several students on saying the list. Write their time on the board.
- REVIEW WORD OF THE DAY Discuss this difficult word and provide strategies for remembering.
- 8. VOCABULARY WORKSHEET Pass out the vocabulary worksheet specifically designed for this Lesson.
- 9. STUDENT READING WALL

Students who demonstrate difficulty in learning the daily words will be able to maintain progress if given 10 minutes of additional "one-on-one" daily practice using the Student Reading Wall (also included in this program).



## circular

## crooked

# straightest

## curved

# spiral

### Word of the Day

### finish

### Lesson 10C Describe Appearance Week 10 – Wednesday

### Classroom Reading Wall Procedures:

1. REVIEW

Be sure to take several minutes to review the previous day's words before beginning this new list.

BEGIN NEW LIST - DISCUSS WORD CATEGORY
 Discuss the topic heading for the lesson category (above in red) including why the words are related and issues surrounding the topic.

### 3. VOWEL SOUND ANALYSIS

Ask students if they can find any vowel sounds or reading rules that will help with "figuring-out" each word.

### 4. COPY CAT EXERCISE

Teacher begins by saying "COPY CAT." When students hear this phrase they repeat every word – sound – etc. said by the teacher. This technique greatly enhances memorization of all words.

### 5. BOO - BOO CATCHER GAME

Students put both hands on desk. Teacher says words in order but makes a mistake on several words. Students raise hand when a mistake is heard.

- 6. TIMED READING Time several students on saying the list. Write their time on the board.
- REVIEW WORD OF THE DAY Discuss this difficult word and provide strategies for remembering.
- 8. VOCABULARY WORKSHEET Pass out the vocabulary worksheet specifically designed for this Lesson.
- 9. STUDENT READING WALL

Students who demonstrate difficulty in learning the daily words will be able to maintain progress if given 10 minutes of additional "one-on-one" daily practice using the Student Reading Wall (also included in this program).

## colorful

# foggy

### blur

## excellent

# spotless

## condition

### Word of the Day

good-bye

### Lesson 10D

### Describe Position Week 10 – Thursday

### Classroom Reading Wall Procedures:

1. REVIEW

Be sure to take several minutes to review the previous day's words before beginning this new list.

BEGIN NEW LIST - DISCUSS WORD CATEGORY
 Discuss the topic heading for the lesson category (above in red) including why the words are related and issues surrounding the topic.

### 3. VOWEL SOUND ANALYSIS

Ask students if they can find any vowel sounds or reading rules that will help with "figuring-out" each word.

### 4. COPY CAT EXERCISE

Teacher begins by saying "COPY CAT." When students hear this phrase they repeat every word – sound – etc. said by the teacher. This technique greatly enhances memorization of all words.

### 5. BOO - BOO CATCHER GAME

Students put both hands on desk. Teacher says words in order but makes a mistake on several words. Students raise hand when a mistake is heard.


- 6. TIMED READING Time several students on saying the list. Write their time on the board.
- REVIEW WORD OF THE DAY Discuss this difficult word and provide strategies for remembering.
- 8. VOCABULARY WORKSHEET Pass out the vocabulary worksheet specifically designed for this Lesson.
- 9. STUDENT READING WALL

Students who demonstrate difficulty in learning the daily words will be able to maintain progress if given 10 minutes of additional "one-on-one" daily practice using the Student Reading Wall (also included in this program).

### nearest

# farthest

### underneath



# adjacent

# distant

### Word of the Day

Wagon

### Lesson 11A Describe How it Feels Week 11 – Monday

### Classroom Reading Wall Procedures:

1. REVIEW

Be sure to take several minutes to review the previous day's words before beginning this new list.

BEGIN NEW LIST - DISCUSS WORD CATEGORY
 Discuss the topic heading for the lesson category (above in red) including why the words are related and issues surrounding the topic.

### 3. VOWEL SOUND ANALYSIS

Ask students if they can find any vowel sounds or reading rules that will help with "figuring-out" each word.

### 4. COPY CAT EXERCISE

Teacher begins by saying "COPY CAT." When students hear this phrase they repeat every word – sound – etc. said by the teacher. This technique greatly enhances memorization of all words.

### 5. BOO - BOO CATCHER GAME

Students put both hands on desk. Teacher says words in order but makes a mistake on several words. Students raise hand when a mistake is heard.

- 6. TIMED READING Time several students on saying the list. Write their time on the board.
- REVIEW WORD OF THE DAY Discuss this difficult word and provide strategies for remembering.
- 8. VOCABULARY WORKSHEET Pass out the vocabulary worksheet specifically designed for this Lesson.
- 9. STUDENT READING WALL

Students who demonstrate difficulty in learning the daily words will be able to maintain progress if given 10 minutes of additional "one-on-one" daily practice using the Student Reading Wall (also included in this program).

### firm

# softest

### coarse

## tender

# roughest

## hardness

Word of the Day

certain

### Lesson 11B Describe How it Feels Week 11 – Tuesday

### Classroom Reading Wall Procedures:

1. REVIEW

Be sure to take several minutes to review the previous day's words before beginning this new list.

BEGIN NEW LIST - DISCUSS WORD CATEGORY
 Discuss the topic heading for the lesson category (above in red) including why the words are related and issues surrounding the topic.

### 3. VOWEL SOUND ANALYSIS

Ask students if they can find any vowel sounds or reading rules that will help with "figuring-out" each word.

### 4. COPY CAT EXERCISE

Teacher begins by saying "COPY CAT." When students hear this phrase they repeat every word – sound – etc. said by the teacher. This technique greatly enhances memorization of all words.

### 5. BOO - BOO CATCHER GAME

Students put both hands on desk. Teacher says words in order but makes a mistake on several words. Students raise hand when a mistake is heard.

- 6. TIMED READING Time several students on saying the list. Write their time on the board.
- REVIEW WORD OF THE DAY Discuss this difficult word and provide strategies for remembering.
- 8. VOCABULARY WORKSHEET Pass out the vocabulary worksheet specifically designed for this Lesson.
- 9. STUDENT READING WALL

Students who demonstrate difficulty in learning the daily words will be able to maintain progress if given 10 minutes of additional "one-on-one" daily practice using the Student Reading Wall (also included in this program).



# bumpy

### smoothness

# sticky

# squishy

### Slippery Word of the Day

necessary

### Lesson 11C

### Describe Degree Week 11 – Wednesday

### Classroom Reading Wall Procedures:

1. REVIEW

Be sure to take several minutes to review the previous day's words before beginning this new list.

BEGIN NEW LIST - DISCUSS WORD CATEGORY
 Discuss the topic heading for the lesson category (above in red) including why the words are related and issues surrounding the topic.

### 3. VOWEL SOUND ANALYSIS

Ask students if they can find any vowel sounds or reading rules that will help with "figuring-out" each word.

### 4. COPY CAT EXERCISE

Teacher begins by saying "COPY CAT." When students hear this phrase they repeat every word – sound – etc. said by the teacher. This technique greatly enhances memorization of all words.

### 5. BOO – BOO CATCHER GAME

Students put both hands on desk. Teacher says words in order but makes a mistake on several words. Students raise hand when a mistake is heard.

- 6. TIMED READING Time several students on saying the list. Write their time on the board.
- REVIEW WORD OF THE DAY Discuss this difficult word and provide strategies for remembering.
- 8. VOCABULARY WORKSHEET Pass out the vocabulary worksheet specifically designed for this Lesson.
- 9. STUDENT READING WALL

Students who demonstrate difficulty in learning the daily words will be able to maintain progress if given 10 minutes of additional "one-on-one" daily practice using the Student Reading Wall (also included in this program).

### mild

# moderate

### severe

## intense

## in the second se

# major

### Word of the Day

### exercise

### Lesson 11D Describe Speed

Week 11 – Thursday

### Classroom Reading Wall Procedures:

1. REVIEW

Be sure to take several minutes to review the previous day's words before beginning this new list.

BEGIN NEW LIST - DISCUSS WORD CATEGORY
 Discuss the topic heading for the lesson category (above in red) including why the words are related and issues surrounding the topic.

### 3. VOWEL SOUND ANALYSIS

Ask students if they can find any vowel sounds or reading rules that will help with "figuring-out" each word.

### 4. COPY CAT EXERCISE

Teacher begins by saying "COPY CAT." When students hear this phrase they repeat every word – sound – etc. said by the teacher. This technique greatly enhances memorization of all words.

### 5. BOO - BOO CATCHER GAME

Students put both hands on desk. Teacher says words in order but makes a mistake on several words. Students raise hand when a mistake is heard.

- 6. TIMED READING Time several students on saying the list. Write their time on the board.
- REVIEW WORD OF THE DAY Discuss this difficult word and provide strategies for remembering.
- 8. VOCABULARY WORKSHEET Pass out the vocabulary worksheet specifically designed for this Lesson.
- 9. STUDENT READING WALL

Students who demonstrate difficulty in learning the daily words will be able to maintain progress if given 10 minutes of additional "one-on-one" daily practice using the Student Reading Wall (also included in this program).

rate

# accelerate

### slowest

# quickest

## swift

# rapid

### Word of the Day

excited

### Lesson 12A Time Words Week 12 – Monday

### Classroom Reading Wall Procedures:

1. REVIEW

Be sure to take several minutes to review the previous day's words before beginning this new list.

BEGIN NEW LIST - DISCUSS WORD CATEGORY
 Discuss the topic heading for the lesson category (above in red) including why the words are related and issues surrounding the topic.

### 3. VOWEL SOUND ANALYSIS

Ask students if they can find any vowel sounds or reading rules that will help with "figuring-out" each word.

### 4. COPY CAT EXERCISE

Teacher begins by saying "COPY CAT." When students hear this phrase they repeat every word – sound – etc. said by the teacher. This technique greatly enhances memorization of all words.

### 5. BOO – BOO CATCHER GAME

Students put both hands on desk. Teacher says words in order but makes a mistake on several words. Students raise hand when a mistake is heard.

- 6. TIMED READING Time several students on saying the list. Write their time on the board.
- 7. REVIEW WORD OF THE DAY Discuss this difficult word and provide strategies for remembering.
- 8. VOCABULARY WORKSHEET Pass out the vocabulary worksheet specifically designed for this Lesson.
- 9. STUDENT READING WALL

Students who demonstrate difficulty in learning the daily words will be able to maintain progress if given 10 minutes of additional "one-on-one" daily practice using the Student Reading Wall (also included in this program).

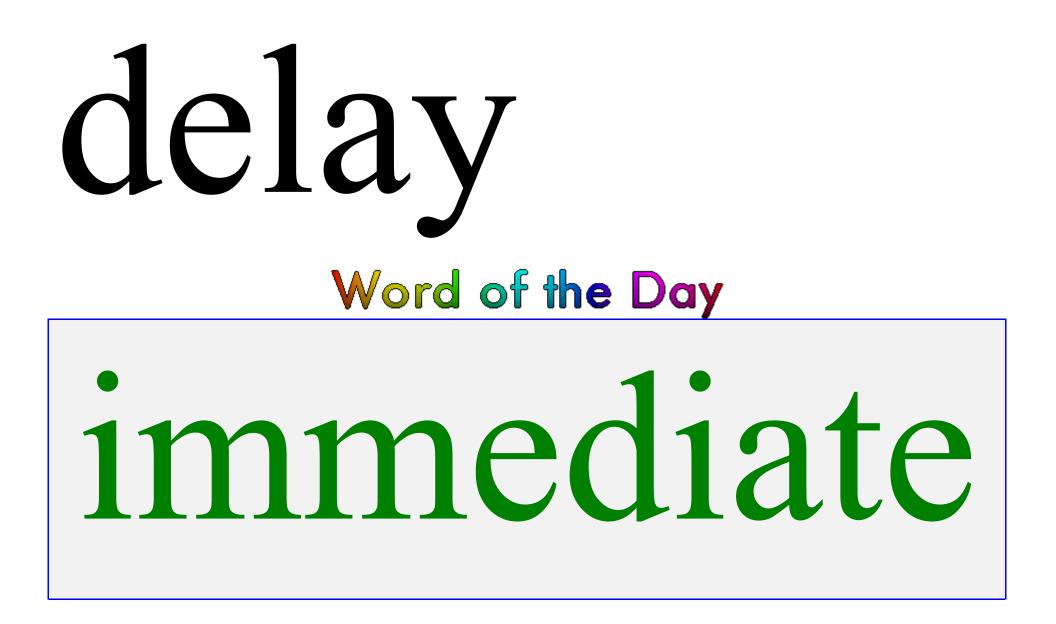


# instantly

## earliest

### latest

## brief



### Lesson 12B

### Week 12 – Tuesday

### Classroom Reading Wall Procedures:

1. REVIEW

Be sure to take several minutes to review the previous day's words before beginning this new list.

BEGIN NEW LIST - DISCUSS WORD CATEGORY
 Discuss the topic heading for the lesson category (above in red) including why the words are related and issues surrounding the topic.

### 3. VOWEL SOUND ANALYSIS

Ask students if they can find any vowel sounds or reading rules that will help with "figuring-out" each word.

### 4. COPY CAT EXERCISE

Teacher begins by saying "COPY CAT." When students hear this phrase they repeat every word – sound – etc. said by the teacher. This technique greatly enhances memorization of all words.

### 5. BOO – BOO CATCHER GAME

Students put both hands on desk. Teacher says words in order but makes a mistake on several words. Students raise hand when a mistake is heard.

- 6. TIMED READING Time several students on saying the list. Write their time on the board.
- 7. REVIEW WORD OF THE DAY Discuss this difficult word and provide strategies for remembering.
- 8. VOCABULARY WORKSHEET Pass out the vocabulary worksheet specifically designed for this Lesson.
- 9. STUDENT READING WALL

Students who demonstrate difficulty in learning the daily words will be able to maintain progress if given 10 minutes of additional "one-on-one" daily practice using the Student Reading Wall (also included in this program).

hourly

# daily

# weekly

# monthly

## yearly



### Word of the Day

### successful

### Lesson 12c

### Describe When Week 12 – Wednesday

### Classroom Reading Wall Procedures:

1. REVIEW

Be sure to take several minutes to review the previous day's words before beginning this new list.

BEGIN NEW LIST - DISCUSS WORD CATEGORY
 Discuss the topic heading for the lesson category (above in red) including why the words are related and issues surrounding the topic.

### 3. VOWEL SOUND ANALYSIS

Ask students if they can find any vowel sounds or reading rules that will help with "figuring-out" each word.

### 4. COPY CAT EXERCISE

Teacher begins by saying "COPY CAT." When students hear this phrase they repeat every word – sound – etc. said by the teacher. This technique greatly enhances memorization of all words.

### 5. BOO – BOO CATCHER GAME

Students put both hands on desk. Teacher says words in order but makes a mistake on several words. Students raise hand when a mistake is heard.

- 6. TIMED READING Time several students on saying the list. Write their time on the board.
- REVIEW WORD OF THE DAY Discuss this difficult word and provide strategies for remembering.
- 8. VOCABULARY WORKSHEET Pass out the vocabulary worksheet specifically designed for this Lesson.
- 9. STUDENT READING WALL

Students who demonstrate difficulty in learning the daily words will be able to maintain progress if given 10 minutes of additional "one-on-one" daily practice using the Student Reading Wall (also included in this program).

### sooner

### recent

## sometime

## afterward

# previous

## earlier

### Word of the Day

## available

### Lesson 12D Describe Frequency Week 12 – Thursday

### Classroom Reading Wall Procedures:

1. REVIEW

Be sure to take several minutes to review the previous day's words before beginning this new list.

BEGIN NEW LIST - DISCUSS WORD CATEGORY
 Discuss the topic heading for the lesson category (above in red) including why the words are related and issues surrounding the topic.

### 3. VOWEL SOUND ANALYSIS

Ask students if they can find any vowel sounds or reading rules that will help with "figuring-out" each word.

### 4. COPY CAT EXERCISE

Teacher begins by saying "COPY CAT." When students hear this phrase they repeat every word – sound – etc. said by the teacher. This technique greatly enhances memorization of all words.

### 5. BOO - BOO CATCHER GAME

Students put both hands on desk. Teacher says words in order but makes a mistake on several words. Students raise hand when a mistake is heard.

- 6. TIMED READING Time several students on saying the list. Write their time on the board.
- REVIEW WORD OF THE DAY Discuss this difficult word and provide strategies for remembering.
- 8. VOCABULARY WORKSHEET Pass out the vocabulary worksheet specifically designed for this Lesson.
- 9. STUDENT READING WALL

Students who demonstrate difficulty in learning the daily words will be able to maintain progress if given 10 minutes of additional "one-on-one" daily practice using the Student Reading Wall (also included in this program).

## sometimes

## usually

## occasional

# frequent

# rarely

## seldom

### Word of the Day

QU1Z

### Lesson 13A Jobs Service Week 13 – Monday

### Classroom Reading Wall Procedures:

1. REVIEW

Be sure to take several minutes to review the previous day's words before beginning this new list.

BEGIN NEW LIST - DISCUSS WORD CATEGORY
 Discuss the topic heading for the lesson category (above in red) including why the words are related and issues surrounding the topic.

### **3** VOWEL SOUND ANALYSIS

Ask students if they can find any vowel sounds or reading rules that will help with "figuring-out" each word.

### 4. COPY CAT EXERCISE

Teacher begins by saying "COPY CAT." When students hear this phrase they repeat every word – sound – etc. said by the teacher. This technique greatly enhances memorization of all words.

### 5. BOO - BOO CATCHER GAME

Students put both hands on desk. Teacher says words in order but makes a mistake on several words. Students raise hand when a mistake is heard.

- 6. TIMED READING Time several students on saying the list. Write their time on the board.
- REVIEW WORD OF THE DAY Discuss this difficult word and provide strategies for remembering.
- 8. VOCABULARY WORKSHEET Pass out the vocabulary worksheet specifically designed for this Lesson.
- 9. STUDENT READING WALL

Students who demonstrate difficulty in learning the daily words will be able to maintain progress if given 10 minutes of additional "one-on-one" daily practice using the Student Reading Wall (also included in this program).

pilot

## dentist

### doctor

### nurse

## bus driver

## chef

### Word of the Day

butcher

### Lesson 13B Jobs Requiring Talent Week 13 – Tuesday

### Classroom Reading Wall Procedures:

1. REVIEW

Be sure to take several minutes to review the previous day's words before beginning this new list.

BEGIN NEW LIST - DISCUSS WORD CATEGORY
 Discuss the topic heading for the lesson category (above in red) including why the words are related and issues surrounding the topic.

### 3. VOWEL SOUND ANALYSIS

Ask students if they can find any vowel sounds or reading rules that will help with "figuring-out" each word.

### 4. COPY CAT EXERCISE

Teacher begins by saying "COPY CAT." When students hear this phrase they repeat every word – sound – etc. said by the teacher. This technique greatly enhances memorization of all words.

### 5. BOO - BOO CATCHER GAME

Students put both hands on desk. Teacher says words in order but makes a mistake on several words. Students raise hand when a mistake is heard.

- 6. TIMED READING Time several students on saying the list. Write their time on the board.
- REVIEW WORD OF THE DAY Discuss this difficult word and provide strategies for remembering.
- 8. VOCABULARY WORKSHEET Pass out the vocabulary worksheet specifically designed for this Lesson.
- 9. STUDENT READING WALL

Students who demonstrate difficulty in learning the daily words will be able to maintain progress if given 10 minutes of additional "one-on-one" daily practice using the Student Reading Wall (also included in this program).

artist

## musician

## author

## dancer

# singer

## scientist

### Word of the Day

plano

### Lesson 13c

### Jobs as a Leader Week 13 – Wednesday

### Classroom Reading Wall Procedures:

1. REVIEW

Be sure to take several minutes to review the previous day's words before beginning this new list.

BEGIN NEW LIST - DISCUSS WORD CATEGORY
 Discuss the topic heading for the lesson category (above in red) including why the words are related and issues surrounding the topic.

### 3. VOWEL SOUND ANALYSIS

Ask students if they can find any vowel sounds or reading rules that will help with "figuring-out" each word.

### 4. COPY CAT EXERCISE

Teacher begins by saying "COPY CAT." When students hear this phrase they repeat every word – sound – etc. said by the teacher. This technique greatly enhances memorization of all words.

### 5. BOO - BOO CATCHER GAME

Students put both hands on desk. Teacher says words in order but makes a mistake on several words. Students raise hand when a mistake is heard.

- 6. TIMED READING Time several students on saying the list. Write their time on the board.
- REVIEW WORD OF THE DAY Discuss this difficult word and provide strategies for remembering.
- 8. VOCABULARY WORKSHEET Pass out the vocabulary worksheet specifically designed for this Lesson.
- 9. STUDENT READING WALL

Students who demonstrate difficulty in learning the daily words will be able to maintain progress if given 10 minutes of additional "one-on-one" daily practice using the Student Reading Wall (also included in this program).

# president

## principal

### manager

## captain

### foreman

# supervisor

Word of the Day

blood

### Lesson 13D

### Jobs Protecting Week 13 – Thursday

### Classroom Reading Wall Procedures:

1. REVIEW

Be sure to take several minutes to review the previous day's words before beginning this new list.

BEGIN NEW LIST - DISCUSS WORD CATEGORY
 Discuss the topic heading for the lesson category (above in red) including why the words are related and issues surrounding the topic.

### 3. VOWEL SOUND ANALYSIS

Ask students if they can find any vowel sounds or reading rules that will help with "figuring-out" each word.

### 4. COPY CAT EXERCISE

Teacher begins by saying "COPY CAT." When students hear this phrase they repeat every word – sound – etc. said by the teacher. This technique greatly enhances memorization of all words.

### 5. BOO – BOO CATCHER GAME

Students put both hands on desk. Teacher says words in order but makes a mistake on several words. Students raise hand when a mistake is heard.

- 6. TIMED READING Time several students on saying the list. Write their time on the board.
- REVIEW WORD OF THE DAY Discuss this difficult word and provide strategies for remembering.
- 8. VOCABULARY WORKSHEET Pass out the vocabulary worksheet specifically designed for this Lesson.
- 9. STUDENT READING WALL

Students who demonstrate difficulty in learning the daily words will be able to maintain progress if given 10 minutes of additional "one-on-one" daily practice using the Student Reading Wall (also included in this program).

## fireman

# policeman

## ambulance



## coast guard

### national guard Word of the Day

priest

### Lesson 14A Air Transportation Week 14 – Monday

### Classroom Reading Wall Procedures:

1. REVIEW

Be sure to take several minutes to review the previous day's words before beginning this new list.

BEGIN NEW LIST - DISCUSS WORD CATEGORY
 Discuss the topic heading for the lesson category (above in red) including why the words are related and issues surrounding the topic.

### 3. VOWEL SOUND ANALYSIS

Ask students if they can find any vowel sounds or reading rules that will help with "figuring-out" each word.

### 4. COPY CAT EXERCISE

Teacher begins by saying "COPY CAT." When students hear this phrase they repeat every word – sound – etc. said by the teacher. This technique greatly enhances memorization of all words.

### 5. BOO - BOO CATCHER GAME

Students put both hands on desk. Teacher says words in order but makes a mistake on several words. Students raise hand when a mistake is heard.

- 6. TIMED READING Time several students on saying the list. Write their time on the board.
- REVIEW WORD OF THE DAY Discuss this difficult word and provide strategies for remembering.
- 8. VOCABULARY WORKSHEET Pass out the vocabulary worksheet specifically designed for this Lesson.
- 9. STUDENT READING WALL

Students who demonstrate difficulty in learning the daily words will be able to maintain progress if given 10 minutes of additional "one-on-one" daily practice using the Student Reading Wall (also included in this program).

## airline

# helicopter

## parachute

## ski lift

## rocket

## space shuttle

Word of the Day

hold

### Lesson 14B

### Water Transportation Week 14 – Tuesday

### Classroom Reading Wall Procedures:

1. REVIEW

Be sure to take several minutes to review the previous day's words before beginning this new list.

BEGIN NEW LIST - DISCUSS WORD CATEGORY
 Discuss the topic heading for the lesson category (above in red) including why the words are related and issues surrounding the topic.

### 3. VOWEL SOUND ANALYSIS

Ask students if they can find any vowel sounds or reading rules that will help with "figuring-out" each word.

### 4. COPY CAT EXERCISE

Teacher begins by saying "COPY CAT." When students hear this phrase they repeat every word – sound – etc. said by the teacher. This technique greatly enhances memorization of all words.

### 5. BOO - BOO CATCHER GAME

Students put both hands on desk. Teacher says words in order but makes a mistake on several words. Students raise hand when a mistake is heard.

- 6. TIMED READING Time several students on saying the list. Write their time on the board.
- REVIEW WORD OF THE DAY Discuss this difficult word and provide strategies for remembering.
- 8. VOCABULARY WORKSHEET Pass out the vocabulary worksheet specifically designed for this Lesson.
- 9. STUDENT READING WALL

Students who demonstrate difficulty in learning the daily words will be able to maintain progress if given 10 minutes of additional "one-on-one" daily practice using the Student Reading Wall (also included in this program).

## motorboat

## yacht

## submarine

## surfboard

## sailboard

# rowboat

### Word of the Day

project

### Lesson 14C

### Week 14 – Wednesday

### Classroom Reading Wall Procedures:

1. REVIEW

Be sure to take several minutes to review the previous day's words before beginning this new list.

BEGIN NEW LIST - DISCUSS WORD CATEGORY
 Discuss the topic heading for the lesson category (above in red) including why the words are related and issues surrounding the topic.

#### 3. VOWEL SOUND ANALYSIS

Ask students if they can find any vowel sounds or reading rules that will help with "figuring-out" each word.

### 4. COPY CAT EXERCISE

Teacher begins by saying "COPY CAT." When students hear this phrase they repeat every word – sound – etc. said by the teacher. This technique greatly enhances memorization of all words.

### 5. BOO – BOO CATCHER GAME

Students put both hands on desk. Teacher says words in order but makes a mistake on several words. Students raise hand when a mistake is heard.

- 6. TIMED READING Time several students on saying the list. Write their time on the board.
- 7. REVIEW WORD OF THE DAY Discuss this difficult word and provide strategies for remembering.
- 8. VOCABULARY WORKSHEET Pass out the vocabulary worksheet specifically designed for this Lesson.
- 9. STUDENT READING WALL

Students who demonstrate difficulty in learning the daily words will be able to maintain progress if given 10 minutes of additional "one-on-one" daily practice using the Student Reading Wall (also included in this program).

# automobile



# elevator

## scoter

# vehicle

# motorcycle

### Word of the Day

WOISE

### Lesson 14D Non-Gas Powered Transportation Week 14 – Thursday

### Classroom Reading Wall Procedures:

1. REVIEW

Be sure to take several minutes to review the previous day's words before beginning this new list.

- BEGIN NEW LIST DISCUSS WORD CATEGORY
   Discuss the topic heading for the lesson category (above in red) including why the words are related and issues surrounding the topic.
- 3. VOWEL SOUND ANALYSIS

Ask students if they can find any vowel sounds or reading rules that will help with "figuring-out" each word.

4. COPY CAT EXERCISE

Teacher begins by saying "COPY CAT." When students hear this phrase they repeat every word – sound – etc. said by the teacher. This technique greatly enhances memorization of all words.

5. BOO - BOO CATCHER GAME

Students put both hands on desk. Teacher says words in order but makes a mistake on several words. Students raise hand when a mistake is heard.

- 6. TIMED READING Time several students on saying the list. Write their time on the board.
- 7. REVIEW WORD OF THE DAY Discuss this difficult word and provide strategies for remembering.
- 8. VOCABULARY WORKSHEET Pass out the vocabulary worksheet specifically designed for this Lesson.
- 9. STUDENT READING WALL

Students who demonstrate difficulty in learning the daily words will be able to maintain progress if given 10 minutes of additional "one-on-one" daily practice using the Student Reading Wall (also included in this program).

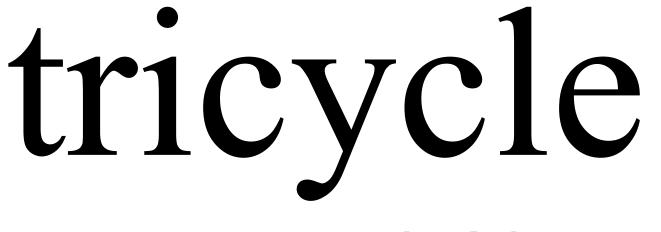
# horseback

# carriage

# bicycle

## wagon

# solar car



### Word of the Day

worst

### Lesson 15A Nature - Land Week 15 – Monday

### Classroom Reading Wall Procedures:

1. REVIEW

Be sure to take several minutes to review the previous day's words before beginning this new list.

BEGIN NEW LIST - DISCUSS WORD CATEGORY
 Discuss the topic heading for the lesson category (above in red) including why the words are related and issues surrounding the topic.

#### 3. VOWEL SOUND ANALYSIS

Ask students if they can find any vowel sounds or reading rules that will help with "figuring-out" each word.

#### 4. COPY CAT EXERCISE

Teacher begins by saying "COPY CAT." When students hear this phrase they repeat every word – sound – etc. said by the teacher. This technique greatly enhances memorization of all words.

### 5. BOO – BOO CATCHER GAME

Students put both hands on desk. Teacher says words in order but makes a mistake on several words. Students raise hand when a mistake is heard.

- 6. TIMED READING Time several students on saying the list. Write their time on the board.
- REVIEW WORD OF THE DAY Discuss this difficult word and provide strategies for remembering.
- 8. VOCABULARY WORKSHEET Pass out the vocabulary worksheet specifically designed for this Lesson.
- 9. STUDENT READING WALL

Students who demonstrate difficulty in learning the daily words will be able to maintain progress if given 10 minutes of additional "one-on-one" daily practice using the Student Reading Wall (also included in this program).

# forest

# pasture

# valley

# meadow

### caven

## wooded area

### Word of the Day

pearl

### Lesson 15 Nature - Rocks Week 15 – Tuesday

### Classroom Reading Wall Procedures:

1. REVIEW

Be sure to take several minutes to review the previous day's words before beginning this new list.

BEGIN NEW LIST - DISCUSS WORD CATEGORY
 Discuss the topic heading for the lesson category (above in red) including why the words are related and issues surrounding the topic.

#### **3** VOWEL SOUND ANALYSIS

Ask students if they can find any vowel sounds or reading rules that will help with "figuring-out" each word.

#### 4. COPY CAT EXERCISE

Teacher begins by saying "COPY CAT." When students hear this phrase they repeat every word – sound – etc. said by the teacher. This technique greatly enhances memorization of all words.

#### 5. BOO – BOO CATCHER GAME

Students put both hands on desk. Teacher says words in order but makes a mistake on several words. Students raise hand when a mistake is heard.

- 6. TIMED READING Time several students on saying the list. Write their time on the board.
- REVIEW WORD OF THE DAY Discuss this difficult word and provide strategies for remembering.
- 8. VOCABULARY WORKSHEET Pass out the vocabulary worksheet specifically designed for this Lesson.
- 9. STUDENT READING WALL

Students who demonstrate difficulty in learning the daily words will be able to maintain progress if given 10 minutes of additional "one-on-one" daily practice using the Student Reading Wall (also included in this program).



# pebble

# gravel

## stone

# boulder



### Word of the Day

# appear

### Lesson 15c

### Nature - Water Week 15 – Wednesday

### Classroom Reading Wall Procedures:

1. REVIEW

Be sure to take several minutes to review the previous day's words before beginning this new list.

BEGIN NEW LIST - DISCUSS WORD CATEGORY
 Discuss the topic heading for the lesson category (above in red) including why the words are related and issues surrounding the topic.

#### 3. VOWEL SOUND ANALYSIS

Ask students if they can find any vowel sounds or reading rules that will help with "figuring-out" each word.

### 4. COPY CAT EXERCISE

Teacher begins by saying "COPY CAT." When students hear this phrase they repeat every word – sound – etc. said by the teacher. This technique greatly enhances memorization of all words.

### 5. BOO – BOO CATCHER GAME

Students put both hands on desk. Teacher says words in order but makes a mistake on several words. Students raise hand when a mistake is heard.

- 6. TIMED READING Time several students on saying the list. Write their time on the board.
- REVIEW WORD OF THE DAY Discuss this difficult word and provide strategies for remembering.
- 8. VOCABULARY WORKSHEET Pass out the vocabulary worksheet specifically designed for this Lesson.
- 9. STUDENT READING WALL

Students who demonstrate difficulty in learning the daily words will be able to maintain progress if given 10 minutes of additional "one-on-one" daily practice using the Student Reading Wall (also included in this program).

# Atlantic

# Pacific

# Caribbean

### Gulf of Mexico

# waterfall

# canal

### Word of the Day

earn

### Lesson 15D

### Nature - Ocean Week 15 – Thursday

### Classroom Reading Wall Procedures:

1. REVIEW

Be sure to take several minutes to review the previous day's words before beginning this new list.

BEGIN NEW LIST - DISCUSS WORD CATEGORY
 Discuss the topic heading for the lesson category (above in red) including why the words are related and issues surrounding the topic.

#### 3. VOWEL SOUND ANALYSIS

Ask students if they can find any vowel sounds or reading rules that will help with "figuring-out" each word.

### 4. COPY CAT EXERCISE

Teacher begins by saying "COPY CAT." When students hear this phrase they repeat every word – sound – etc. said by the teacher. This technique greatly enhances memorization of all words.

### 5. BOO - BOO CATCHER GAME

Students put both hands on desk. Teacher says words in order but makes a mistake on several words. Students raise hand when a mistake is heard.

- 6. TIMED READING Time several students on saying the list. Write their time on the board.
- REVIEW WORD OF THE DAY Discuss this difficult word and provide strategies for remembering.
- 8. VOCABULARY WORKSHEET Pass out the vocabulary worksheet specifically designed for this Lesson.
- 9. STUDENT READING WALL

Students who demonstrate difficulty in learning the daily words will be able to maintain progress if given 10 minutes of additional "one-on-one" daily practice using the Student Reading Wall (also included in this program).

# swells

# depth

# ashore

# horizon

# surf

# marine life

Word of the Day

suppose

### Lesson 16A Homes - Stationary Week 16 – Monday

### Classroom Reading Wall Procedures:

1. REVIEW

Be sure to take several minutes to review the previous day's words before beginning this new list.

BEGIN NEW LIST - DISCUSS WORD CATEGORY
 Discuss the topic heading for the lesson category (above in red) including why the words are related and issues surrounding the topic.

#### 3. VOWEL SOUND ANALYSIS

Ask students if they can find any vowel sounds or reading rules that will help with "figuring-out" each word.

#### 4. COPY CAT EXERCISE

Teacher begins by saying "COPY CAT." When students hear this phrase they repeat every word – sound – etc. said by the teacher. This technique greatly enhances memorization of all words.

### 5. BOO - BOO CATCHER GAME

Students put both hands on desk. Teacher says words in order but makes a mistake on several words. Students raise hand when a mistake is heard.

- 6. TIMED READING Time several students on saying the list. Write their time on the board.
- REVIEW WORD OF THE DAY Discuss this difficult word and provide strategies for remembering.
- 8. VOCABULARY WORKSHEET Pass out the vocabulary worksheet specifically designed for this Lesson.
- 9. STUDENT READING WALL

Students who demonstrate difficulty in learning the daily words will be able to maintain progress if given 10 minutes of additional "one-on-one" daily practice using the Student Reading Wall (also included in this program).

## cement

## lumber

# here is a second second

# apartment

### condominium

# rental

### Word of the Day

shaggy

### Lesson 16B Homes - Portable Week 16 – Tuesday

### Classroom Reading Wall Procedures:

1. REVIEW

Be sure to take several minutes to review the previous day's words before beginning this new list.

BEGIN NEW LIST - DISCUSS WORD CATEGORY
 Discuss the topic heading for the lesson category (above in red) including why the words are related and issues surrounding the topic.

#### 3. VOWEL SOUND ANALYSIS

Ask students if they can find any vowel sounds or reading rules that will help with "figuring-out" each word.

### 4. COPY CAT EXERCISE

Teacher begins by saying "COPY CAT." When students hear this phrase they repeat every word – sound – etc. said by the teacher. This technique greatly enhances memorization of all words.

### 5. BOO – BOO CATCHER GAME

Students put both hands on desk. Teacher says words in order but makes a mistake on several words. Students raise hand when a mistake is heard.

- 6. TIMED READING Time several students on saying the list. Write their time on the board.
- REVIEW WORD OF THE DAY Discuss this difficult word and provide strategies for remembering.
- 8. VOCABULARY WORKSHEET Pass out the vocabulary worksheet specifically designed for this Lesson.
- 9. STUDENT READING WALL

Students who demonstrate difficulty in learning the daily words will be able to maintain progress if given 10 minutes of additional "one-on-one" daily practice using the Student Reading Wall (also included in this program).

## trailer

## motor home

# houseboat

# sleeping bag

## tent

# homeless

Word of the Day

determine

### Lesson 16C

### Week 16 – Wednesday

### Classroom Reading Wall Procedures:

1. REVIEW

Be sure to take several minutes to review the previous day's words before beginning this new list.

BEGIN NEW LIST - DISCUSS WORD CATEGORY
 Discuss the topic heading for the lesson category (above in red) including why the words are related and issues surrounding the topic.

#### 3. VOWEL SOUND ANALYSIS

Ask students if they can find any vowel sounds or reading rules that will help with "figuring-out" each word.

### 4. COPY CAT EXERCISE

Teacher begins by saying "COPY CAT." When students hear this phrase they repeat every word – sound – etc. said by the teacher. This technique greatly enhances memorization of all words.

### 5. BOO – BOO CATCHER GAME

Students put both hands on desk. Teacher says words in order but makes a mistake on several words. Students raise hand when a mistake is heard.

- 6. TIMED READING Time several students on saying the list. Write their time on the board.
- 7. REVIEW WORD OF THE DAY Discuss this difficult word and provide strategies for remembering.
- 8. VOCABULARY WORKSHEET Pass out the vocabulary worksheet specifically designed for this Lesson.
- 9. STUDENT READING WALL

Students who demonstrate difficulty in learning the daily words will be able to maintain progress if given 10 minutes of additional "one-on-one" daily practice using the Student Reading Wall (also included in this program).

# foundation

# poured slab

# flooring

# ceiling

# interior

## exterior

### Word of the Day

# appropriate

### Lesson 16D Appliances in Homes

### Week 16 – Thursday

### Classroom Reading Wall Procedures:

1. REVIEW

Be sure to take several minutes to review the previous day's words before beginning this new list.

BEGIN NEW LIST - DISCUSS WORD CATEGORY
 Discuss the topic heading for the lesson category (above in red) including why the words are related and issues surrounding the topic.

### 3. VOWEL SOUND ANALYSIS

Ask students if they can find any vowel sounds or reading rules that will help with "figuring-out" each word.

### 4. COPY CAT EXERCISE

Teacher begins by saying "COPY CAT." When students hear this phrase they repeat every word – sound – etc. said by the teacher. This technique greatly enhances memorization of all words.

### 5. BOO - BOO CATCHER GAME

Students put both hands on desk. Teacher says words in order but makes a mistake on several words. Students raise hand when a mistake is heard.

- 6. TIMED READING Time several students on saying the list. Write their time on the board.
- REVIEW WORD OF THE DAY Discuss this difficult word and provide strategies for remembering.
- 8. VOCABULARY WORKSHEET Pass out the vocabulary worksheet specifically designed for this Lesson.
- 9. STUDENT READING WALL

Students who demonstrate difficulty in learning the daily words will be able to maintain progress if given 10 minutes of additional "one-on-one" daily practice using the Student Reading Wall (also included in this program).

## washer



# refrigerator

## dishwasher

### nicrowave

# disposal

### Word of the Day

# organized

### Lesson 17A Why Learn to Read? Week 17 – Monday

### Classroom Reading Wall Procedures:

1. REVIEW

Be sure to take several minutes to review the previous day's words before beginning this new list.

- BEGIN NEW LIST DISCUSS WORD CATEGORY
   Discuss the topic heading for the lesson category (above in red) including why the words are related and issues surrounding the topic.
- 3. VOWEL SOUND ANALYSIS

Ask students if they can find any vowel sounds or reading rules that will help with "figuring-out" each word.

4. COPY CAT EXERCISE

Teacher begins by saying "COPY CAT." When students hear this phrase they repeat every word – sound – etc. said by the teacher. This technique greatly enhances memorization of all words.

5. BOO – BOO CATCHER GAME

Students put both hands on desk. Teacher says words in order but makes a mistake on several words. Students raise hand when a mistake is heard.

- 6. TIMED READING Time several students on saying the list. Write their time on the board.
- REVIEW WORD OF THE DAY Discuss this difficult word and provide strategies for remembering.
- 8. VOCABULARY WORKSHEET Pass out the vocabulary worksheet specifically designed for this Lesson.
- 9. STUDENT READING WALL

Students who demonstrate difficulty in learning the daily words will be able to maintain progress if given 10 minutes of additional "one-on-one" daily practice using the Student Reading Wall (also included in this program).

### information

### manual

## cookbook

# job choices

### earn money

# enjoyable

### Word of the Day

lack

### Lesson 17B Why Learn to Write

### Classroom Reading Wall Procedures:

### 1. REVIEW

Be sure to take several minutes to review the previous day's words before beginning this new list.

BEGIN NEW LIST - DISCUSS WORD CATEGORY
 Discuss the topic heading for the lesson category (above in red) including why the words are related and issues surrounding the topic.

### 3. VOWEL SOUND ANALYSIS

Ask students if they can find any vowel sounds or reading rules that will help with "figuring-out" each word.

### 4. COPY CAT EXERCISE

Teacher begins by saying "COPY CAT." When students hear this phrase they repeat every word – sound – etc. said by the teacher. This technique greatly enhances memorization of all words.

### 5. BOO - BOO CATCHER GAME

Students put both hands on desk. Teacher says words in order but makes a mistake on several words. Students raise hand when a mistake is heard.

- 6. TIMED READING Time several students on saying the list. Write their time on the board.
- REVIEW WORD OF THE DAY Discuss this difficult word and provide strategies for remembering.
- 8. VOCABULARY WORKSHEET Pass out the vocabulary worksheet specifically designed for this Lesson.
- 9. STUDENT READING WALL

Students who demonstrate difficulty in learning the daily words will be able to maintain progress if given 10 minutes of additional "one-on-one" daily practice using the Student Reading Wall (also included in this program).

## forms

### sentences

# paragraphs

# composition

# organize

# application

### Word of the Day

reply

### Lesson 17c Why Go to School

### Week 17 – Wednesday

### Classroom Reading Wall Procedures:

1. REVIEW

Be sure to take several minutes to review the previous day's words before beginning this new list.

BEGIN NEW LIST - DISCUSS WORD CATEGORY
 Discuss the topic heading for the lesson category (above in red) including why the words are related and issues surrounding the topic.

### 3. VOWEL SOUND ANALYSIS

Ask students if they can find any vowel sounds or reading rules that will help with "figuring-out" each word.

### 4. COPY CAT EXERCISE

Teacher begins by saying "COPY CAT." When students hear this phrase they repeat every word – sound – etc. said by the teacher. This technique greatly enhances memorization of all words.

### 5. BOO - BOO CATCHER GAME

Students put both hands on desk. Teacher says words in order but makes a mistake on several words. Students raise hand when a mistake is heard.

- 6. TIMED READING Time several students on saying the list. Write their time on the board.
- 7. REVIEW WORD OF THE DAY Discuss this difficult word and provide strategies for remembering.
- 8. VOCABULARY WORKSHEET Pass out the vocabulary worksheet specifically designed for this Lesson.
- 9. STUDENT READING WALL

Students who demonstrate difficulty in learning the daily words will be able to maintain progress if given 10 minutes of additional "one-on-one" daily practice using the Student Reading Wall (also included in this program).

# opportunity

## future

# friendship

# knowledge

## contribute

# purchase

### Word of the Day

reg10n

### Lesson 17D Better Jobs Bring

### Week 17 – Thursday

### Classroom Reading Wall Procedures:

1. REVIEW

Be sure to take several minutes to review the previous day's words before beginning this new list.

BEGIN NEW LIST - DISCUSS WORD CATEGORY
 Discuss the topic heading for the lesson category (above in red) including why the words are related and issues surrounding the topic.

### 3. VOWEL SOUND ANALYSIS

Ask students if they can find any vowel sounds or reading rules that will help with "figuring-out" each word.

### 4. COPY CAT EXERCISE

Teacher begins by saying "COPY CAT." When students hear this phrase they repeat every word – sound – etc. said by the teacher. This technique greatly enhances memorization of all words.

### 5. BOO – BOO CATCHER GAME

Students put both hands on desk. Teacher says words in order but makes a mistake on several words. Students raise hand when a mistake is heard.

- 6. TIMED READING Time several students on saying the list. Write their time on the board.
- 7. REVIEW WORD OF THE DAY Discuss this difficult word and provide strategies for remembering.
- 8. VOCABULARY WORKSHEET Pass out the vocabulary worksheet specifically designed for this Lesson.
- 9. STUDENT READING WALL

Students who demonstrate difficulty in learning the daily words will be able to maintain progress if given 10 minutes of additional "one-on-one" daily practice using the Student Reading Wall (also included in this program).

## selection

## vehicle

# housing

# luxury

## vacations

# respect

### Word of the Day

union

### Lesson 18A Things Inside a Kitchen Week 18 – Monday

### Classroom Reading Wall Procedures:

1. REVIEW

Be sure to take several minutes to review the previous day's words before beginning this new list.

BEGIN NEW LIST - DISCUSS WORD CATEGORY
 Discuss the topic heading for the lesson category (above in red) including why the words are related and issues surrounding the topic.

### 3. VOWEL SOUND ANALYSIS

Ask students if they can find any vowel sounds or reading rules that will help with "figuring-out" each word.

### 4. COPY CAT EXERCISE

Teacher begins by saying "COPY CAT." When students hear this phrase they repeat every word – sound – etc. said by the teacher. This technique greatly enhances memorization of all words.

### 5. BOO – BOO CATCHER GAME

Students put both hands on desk. Teacher says words in order but makes a mistake on several words. Students raise hand when a mistake is heard.

- 6. TIMED READING Time several students on saying the list. Write their time on the board.
- REVIEW WORD OF THE DAY Discuss this difficult word and provide strategies for remembering.
- 8. VOCABULARY WORKSHEET Pass out the vocabulary worksheet specifically designed for this Lesson.
- 9. STUDENT READING WALL

Students who demonstrate difficulty in learning the daily words will be able to maintain progress if given 10 minutes of additional "one-on-one" daily practice using the Student Reading Wall (also included in this program).

### toaster

## silverware

## cabinet

## drawer

## utensils

## blender

### Word of the Day

task

### Lesson 18B Things Inside a Bedroom Week 18 – Tuesday

### Classroom Reading Wall Procedures:

1. REVIEW

Be sure to take several minutes to review the previous day's words before beginning this new list.

BEGIN NEW LIST - DISCUSS WORD CATEGORY
 Discuss the topic heading for the lesson category (above in red) including why the words are related and issues surrounding the topic.

### 3. VOWEL SOUND ANALYSIS

Ask students if they can find any vowel sounds or reading rules that will help with "figuring-out" each word.

### 4. COPY CAT EXERCISE

Teacher begins by saying "COPY CAT." When students hear this phrase they repeat every word – sound – etc. said by the teacher. This technique greatly enhances memorization of all words.

### 5. BOO – BOO CATCHER GAME

Students put both hands on desk. Teacher says words in order but makes a mistake on several words. Students raise hand when a mistake is heard.

- 6. TIMED READING Time several students on saying the list. Write their time on the board.
- REVIEW WORD OF THE DAY Discuss this difficult word and provide strategies for remembering.
- 8. VOCABULARY WORKSHEET Pass out the vocabulary worksheet specifically designed for this Lesson.
- 9. STUDENT READING WALL

Students who demonstrate difficulty in learning the daily words will be able to maintain progress if given 10 minutes of additional "one-on-one" daily practice using the Student Reading Wall (also included in this program).

### mattress

## decorations

### alarm

## switch

## shelves

## knob

### Word of the Day

column

### Lesson 18C Things You Can Read Week 18 – Wednesday

### Classroom Reading Wall Procedures:

1. REVIEW

Be sure to take several minutes to review the previous day's words before beginning this new list.

- BEGIN NEW LIST DISCUSS WORD CATEGORY
   Discuss the topic heading for the lesson category (above in red) including why the words are related and issues surrounding the topic.
- 3. VOWEL SOUND ANALYSIS

Ask students if they can find any vowel sounds or reading rules that will help with "figuring-out" each word.

4. COPY CAT EXERCISE

Teacher begins by saying "COPY CAT." When students hear this phrase they repeat every word – sound – etc. said by the teacher. This technique greatly enhances memorization of all words.

5. BOO - BOO CATCHER GAME

Students put both hands on desk. Teacher says words in order but makes a mistake on several words. Students raise hand when a mistake is heard.

- 6. TIMED READING Time several students on saying the list. Write their time on the board.
- 7. REVIEW WORD OF THE DAY Discuss this difficult word and provide strategies for remembering.
- 8. VOCABULARY WORKSHEET Pass out the vocabulary worksheet specifically designed for this Lesson.
- 9. STUDENT READING WALL

Students who demonstrate difficulty in learning the daily words will be able to maintain progress if given 10 minutes of additional "one-on-one" daily practice using the Student Reading Wall (also included in this program).

## newspaper

# magazine

# catalog

## article

# chapter

### advertisement

Word of the Day

confusing

### Lesson 18D Things Inside an Office

Week 18 – Thursday

### Classroom Reading Wall Procedures:

1. REVIEW

Be sure to take several minutes to review the previous day's words before beginning this new list.

BEGIN NEW LIST - DISCUSS WORD CATEGORY
 Discuss the topic heading for the lesson category (above in red) including why the words are related and issues surrounding the topic.

### 3. VOWEL SOUND ANALYSIS

Ask students if they can find any vowel sounds or reading rules that will help with "figuring-out" each word.

### 4. COPY CAT EXERCISE

Teacher begins by saying "COPY CAT." When students hear this phrase they repeat every word – sound – etc. said by the teacher. This technique greatly enhances memorization of all words.

### 5. BOO - BOO CATCHER GAME

Students put both hands on desk. Teacher says words in order but makes a mistake on several words. Students raise hand when a mistake is heard.

- 6. TIMED READING Time several students on saying the list. Write their time on the board.
- REVIEW WORD OF THE DAY Discuss this difficult word and provide strategies for remembering.
- 8. VOCABULARY WORKSHEET Pass out the vocabulary worksheet specifically designed for this Lesson.
- 9. STUDENT READING WALL

Students who demonstrate difficulty in learning the daily words will be able to maintain progress if given 10 minutes of additional "one-on-one" daily practice using the Student Reading Wall (also included in this program).

stapler

# typewriter

### calendar

## bookshelf

### fax machine

## briefcase

Word of the Day

colonies